Powercor 2016 Pricing Proposal



Table of Contents

1	INTRODUCTION	5
1.1	Our business	7
1.2	Network and metering charges	8
1.3	Network tariff objectives	8
1.4	Summary of changes	9
1.5	Structure of this document	9
2	TARIFF CLASSES AND TARIFFS	11
2.1	Tariff classes	13
2.2	Tariff structure	13
2.3	kVA demand tariff	18
2.4	Expected network price trends 2016-2020	19
3	DISTRIBUTION CHARGES	
3.1	Control mechanism	23
3.2	2016 prices for standard control services	23
3.3	Under and over account	25
3.4	Weighted average revenue	26
3.5	Tariff class side constraints	26
3.6	Compliance with pricing principles	27
3.7	Long run marginal costs	29
3.8	Application of the LRMC to price formulation	30
3.9	Transaction costs	31
3.10	Customer response to price signals	
4	DESIGNATED PRICING PROPOSAL CHARGES	
4.1	Unders and overs	35
4.2	Maximum transmission revenue control	35
4.3	Designated pricing proposal charges tariffs for 2016	
5	JURISDICTIONAL SCHEME CHARGES	
5.1	Unders and overs	39
5.2	Jurisdictional scheme eligibility	39
5.3	Charging parameters	40
6	ALTERNATIVE CONTROL SERVICES	
6.1	Tariff classes	43

6.2	Stand alone and avoidable costs of alternative control services	43
6.3	Long run marginal costs and revenue recovery	43
6.4	Compliance with the AER determination	44
6.5	Metering tariff class side constraints	46
6.6	Public lighting operation, maintenance and replacement	47
6.7	Publication of Tariff information	47
Α	STANDARD CONTROL SERVICES TARIFFS	49
В	ALTERNATIVE CONTROL SERVICES TARIFFS	71
С	GLOSSARY	87
D	ATTACHMENTS	93

Introduction



1 Introduction

This document, its appendices and attachments comprise our 2016 Pricing Proposal (**pricing proposal**) to the Australian Energy Regulator (**AER**). It covers all of our direct control services for 2016 in accordance with clause 6.18.2 of the National Electricity Rules (**Rules**)¹ and the AER's Preliminary Distribution Determination 2016 to 2020 (**preliminary determination**) published on 29 October 2015.

Direct control services are divided into two subclasses:

- standard control services network charges; and
- alternative control services metering, public lighting and various customer requested service charges.

In Part I of Chapter 6 of the Rules, clause 6.18 sets out the requirements concerning distribution pricing. These requirements include the pricing principles which must be followed, the requirement for this pricing proposal, and the matters the pricing proposal must address including:

- classification of services;
- the pricing control mechanism(s);
- assigning and reassigning customers to tariff classes;
- recovery of transmission costs; and
- recovery of jurisdictional scheme amounts.

1.1 Our business

We are the most efficient and reliable regional and rural electricity network in Australia, and are one of Victoria's five privately owned electricity distributors. We own and manage assets that deliver electricity to more than 765,000 homes and businesses across Melbourne's outer western suburbs, and central and western Victoria.

We connect residential and commercial customers to a safe and reliable electricity supply. Our key distribution activities include:

- maintaining network safety and reliability to meet the current power supply needs of our customers;
- extending and upgrading the network so that the future power supply needs of customers are met when required;
- operating the network on a day to day basis;
- connecting new customers to the network;
- maintaining the public lighting system;
- reading electricity meters; and
- providing meter data to retailers.

¹ By reason of clause 11.76.1(b) of the Rules, the correct version of chapter 6 of the Rules to be applied for the purposes of Powercor's 2016 pricing proposal is version 65. That this was the intention is confirmed in the Australian Energy Market Commission's (AEMC's) Distribution Network Pricing Arrangements, Rule Determination, 27 November 2014 (http://aemc.gov.au/getattachment/de5cc69f-e850-48e0-9277-b3db79dd25c8/Final-determination.aspx). The AEMC states that prices based on the new set of pricing principles will apply from 1 January 2017 (see page 108 and 110-112).

Our electricity distribution network is vast and complex, covering more than 145,000 square kilometres and traversing difficult and remote terrain in some parts of the state.



Figure 1.1 Powercor network statistics

Source: Powercor

1.2 Network and metering charges

Network tariffs cover the cost of transporting electricity from the generator through the transmission² and distribution networks to our customers' homes or businesses. Network tariffs also recover jurisdictional scheme costs which currently comprise the Victorian premium and transitional feed-in-tariff schemes.

Metering tariffs cover the cost of the meter and meter data services. We pass network and metering charges on to electricity retailers, who pass them on to customers via electricity bills.

1.3 Network tariff objectives

Network tariffs must balance the following objectives:

- revenue sufficiency prices recover the permitted revenue caps;
- pricing efficiency through their variable components, prices signal the economic cost of providing network service. Residual costs are recovered in a manner which least distorts customers' consumption decisions;
- customer equity customers should pay a reasonable allocated share of costs; and
- pricing simplicity price structures should be understandable, simple and transparent.

² Transmission charges are referred to as designated pricing proposal charges under the Rules.

1.4 Summary of changes

Changes to the 2016 network tariffs include:

- the removal of the inclining block energy charges;
- equalising the fixed charge across tariffs in the same tariff class;
- re-opening of the controlled load tariffs from 1 July 2016;
- closing of the commercial flexible tariff; and
- reassigning large low voltage (LV), high voltage (HV) and sub-transmission customers from kilowatt (kW) demand tariffs to kilovolt amperes (kVA) demand tariffs from 1 July 2016.

Our 2016 network tariffs are set out in appendix A.

1.5 Structure of this document


This pricing proposal has been structured so as to allow compliance with the specific requirements of the Rules and the AER's preliminary determination to be readily ascertained.

Chapter	Title	Purpose	Clause
1	Introduction	Provides contextual information.	-
2	Tariff classes and tariffs	Outlines the tariff classes into which our customer's direct control services are divided, tariff structures and indicates how tariff charging parameters are expected to vary.	6.18.2(b)(1-3); 6.18.3; 6.18.4
3	Distribution charges	Demonstrates our compliance with the requirements of the Rules and the preliminary determination in respect of the control mechanism and pricing principles in relation to distribution use of system (DUoS) tariffs.	6.18.2(b)(4-5); 6.18.5 and 6.18.6
4	Designated pricing proposal charges	Demonstrates our compliance with the designated pricing proposal charges (DPPC) unders and overs account.	6.18.7
5	Jurisdictional scheme charges	Demonstrates our compliance with the jurisdictional scheme unders and overs account.	6.18.7A
6	Alternative control services	Sets out our tariffs for alternative control services.	6.2.2(a)
A	Standard control services tariffs	Provides our tariff schedules and tariff eligibility.	-
В	Alternative control services tariffs	Lists and describe the various charges classified as fee based and quoted alternative control services.	-
С	Glossary	Description of the defined terms within this pricing proposal.	-
D	Attachments	Lists the attachments to this pricing proposal.	-

Table 1.1 Structure of our pricing proposal

Source: Powercor

Tariff classes and tariffs 2



2 Tariff classes and tariffs

This section details our tariff classes, tariff structures and expected price trends.

2.1 Tariff classes

The grouping of customers into standard control service tariff classes must take into account the following factors:

- the nature and extent of their usage;
- the nature of their connection to the network, such as the voltage of connection; and
- the type of meter installed at the premises.

It should be noted that we do not distinguish between customers with micro-generation and those without, in either the network tariff or network tariff class in accordance with clause 6.18.4(a)(3) of the Rules.

An important consideration in establishing tariff classes is to reduce the complexity of the overall arrangement by grouping customer tariffs with a similar connection and usage profile together on an economically efficient basis and thereby avoiding unnecessary transaction costs.

In establishing tariff classes that are to be used for the purpose of monitoring pricing compliance, it is desirable and appropriate that similar individual tariffs should be grouped together. This is particularly the case for some business tariffs, where one or a few large customers would dominate the class and the side constraint would not apply to a tariff class but would apply to those large customers.

We have categorised standard control services customer tariffs into the following five tariff classes which remain unchanged from the previous year:

- low voltage residential;
- low voltage business including unmetered supplies;
- large low voltage;
- high voltage; and
- sub-transmission.

The AER is required, under clause 6.18.4 of the Rules, to decide on the principles governing assignment or reassignment of retail customers to or between tariff classes. The principles are outlined under attachment 14, section D of the AER's preliminary determination.

2.2 Tariff structure

This section provides a description of the different structured tariffs in each of the tariff classes and their charging parameters.

2.2.1 Low voltage residential tariff class

This tariff class includes the residential single rate, time-of-use, flexible pricing and controlled load tariffs.

Table 2.1	Low voltage residential tariff charging parameters
	0 0.

Tariff Class	Tariff	Available to new customer	Meter Type	Charging parameters	Units
Low voltage Residential	Single rate	Yes	Basic or Interval	Fixed	\$ pa
				Usage	c/kWh
	Time of use	No	Basic or Interval	Fixed	\$ pa
				Usage - peak	c/kWh
				Usage - off peak	c/kWh
	Flexible pricing Yes	Yes	AMI	Fixed	\$ pa
				Usage - summer peak	c/day
			Usage - summer shoulder	c/day	
				Usage - summer off peak	c/day
				Usage - non summer peak	c/day
				Usage - non summer shoulder	c/day
				Usage - non summer off peak	c/day
	Controlled load	Yes ³	Single phase Basic or Interval	Usage - off peak	c/kWh

Source: Powercor

2.2.2 Low voltage small business tariff class

Table 2.2 Low voltage small business tariff charging parameters including unmetered supplies

Tariff Class	Tariff	Available to new customer	Meter Type	Charging parameters	Units
Low voltage Small	Single rate	Yes	Basic or Interval	Fixed	\$ pa
Business				Usage	c/kWh
	Time of use	No	Basic or Interval	Fixed	\$ pa
				Usage - peak	c/kWh
				Usage - off peak	c/kWh

³ Controlled load tariffs open to new and existing single phase customers from 1 July 2016. D3HW, D2OP and D2DKOP are only available to customers already on the equivalent primary tariff.

Tariff Class	Tariff	Available to new customer	Meter Type	Charging parameters	Units
	Flexible pricing	No	AMI	Fixed	\$ pa
				Usage - summer peak	c/kWh
				Usage - summer shoulder	c/kWh
				Usage - summer off peak	c/kWh
				Usage - non summer peak	c/kWh
				Usage - non summer shoulder	c/kWh
				Usage - non summer off peak	c/kWh
	Unmetered	Yes	Unmetered	Usage - peak	c/kwh
				Usage - off peak	c/kWh

Source: Powercor

2.2.3 Reassignment of large LV, HV and sub-transmission tariff class customers

We propose to reassign all large customers currently on a demand tariff (large LV, HV and sub-transmission tariff classes) to a more cost reflective tariff in 2016. We will replace the kW demand tariff with a kVA demand tariff from 1 July 2016.

Under a kVA demand tariff customers have an incentive to reduce the demand component of their electricity bill by installing power factor correction equipment. Currently, there is no tariff incentive for the customer to do so. An improvement in the customer's power factor will, in turn, reduce the total amount of reactive current flowing in our distribution system. Our network must supply kVA, which comprises kW and kilovolt-amperes reactive (**kVar**), but we currently only charge for kW. This is inefficient and inequitable. A kVA demand tariff is fairer and more efficient because it charges customers for what they use.

Key changes proposed are:

- replace a kW historical maximum demand charge with a kVA 12 month rolling maximum demand charge (still measured over a 15 minute period);
- remove the minimum chargeable demand;
- introduce a fixed charge to ensure the right incentives for voltage level connection; and
- consolidation of existing kW demand tariffs into a smaller number of kVA demand tariffs.

A mapping of tariffs is provided in the following table:

Tariff Class	kVA Tariff	kW Tariff Code	kW Tariff
Large low voltage	LLV	DL	Large Low Voltage Demand
		DLC	Large Low Voltage Demand C
		DLS	Large Low Voltage Demand S
		DLCXX	Large Low Voltage Demand CXX
		DLR	Large Low Voltage Demand EN.R
		DLNR	Large Low Voltage Demand EN.NR
		DLCXXR	Large Low Voltage Demand EN.R CXX
		DLCXXNR	Large Low Voltage Demand EN.NRCXX
		DLDK	Large Low Voltage Demand Docklands
		DLA	Large Low Voltage Demand A
High voltage	HV	DH	High Voltage Demand
		DHC	High Voltage Demand C
	HVD	DHA	High Voltage Demand A
		DHD1	High Voltage Demand D1
		DHD2	High Voltage Demand D2
		DHDK	High Voltage Demand Docklands
		DHD3	High Voltage Demand D3
Sub-transmission	ST	DSA	Sub-transmission Demand A
		DSG	Sub-transmission Demand G
		DSS	Sub-transmission Demand S

 Table 2.3
 Low voltage small business tariff charging parameters including unmetered supplies

Source: Powercor

2.2.4 kW demand tariff classes

The following kW demand tariffs will only be applicable between 1 January 2016 and 30 June 2016. From 1 July 2016, these tariffs will be closed.

Table 2.4	Large low voltage kW demand tariff charging parameters	
-----------	--	--

Tariff Class	Tariff	Applies to new and existing customers	Minimum demand	Supply voltage	Charging parameters	Units
Large low	kW demand	1 January 2016 -	120 kW	<1kV	Demand	\$/kW pa
voltage	30	30 June 2016			Usage - peak	c/kWh
					Usage - off peak	c/kWh

Source: Powercor

Tariff Class	Tariff	Applies to new and existing customers	Minimum demand	Supply voltage	Charging parameters	Units
High	kW demand		1,000 kW - 4,000	>1kV and <66kV	Demand	\$/kW pa
voltage	30 June 20:	30 June 2016	kW		Usage - peak	c/kWh
					Usage - off peak	c/kWh

Source: Powercor

Table 2.6	High low voltage kW dem	and tariff charging parameters
10010 210	ingit tott tottage kitt actin	

Tariff Class	Tariff	Applies to new and existing customers	Minimum demand	Supply voltage	Charging parameters	Units
Sub-	kW demand	,	,	≥66kV	Demand	\$/kW pa
transmission		30 June 2016	kW		Usage - peak	c/kWh
					Usage - off peak	c/kWh

Source: Powercor

From the 1 July 2016, kVA demand tariffs will replace the existing kW demand tariffs. The changes in the charging parameters include:

- removal of the minimum chargeable demand;
- introduction of a maximum 12 month rolling kVA demand measured over 15-minute intervals; and
- introduction of a fixed charge.

Customers must have an interval meter capable of recording E, B, Q and K data streams in order to be eligible for assignment to these network tariffs.

 Table 2.7
 Large low voltage kVA demand tariff charging parameters

Tariff Class	Tariff	Applies to new and existing customers	Minimum demand	Supply voltage	Charging parameters	Units
Large low	kVA demand	1 July 2016 -	N/A	<1kV	Fixed	\$ pa
voltage		onwards			Demand	\$/kVA pa
					Usage - peak	c/kWh
					Usage - off peak	c/kWh

Source: Powercor

Table 2.8	High voltage kVA demand tariff charging parameters	
-----------	--	--

Tariff Class	Tariff	Applies to new and existing customers	Minimum demand	Supply voltage	Charging parameters	Units
High voltage	kVA demand	1 July 2016 -	N/A	>1kV and <66kV	Fixed	\$ pa
		onwards			Demand	\$/kVA pa
					Usage - peak	c/kWh
					Usage - off peak	c/kWh

Source: Powercor

Table 2.9	Sub-transmission kVA demand tariff charging parameter	rc
Table 2.9	Sub-transmission kvA demand tarm tharging paramete	:15

Tariff Class	Tariff	Applies to new and existing customers	Minimum demand	Supply voltage	Charging parameters	Units
Sub-	kVA demand	1 July 2016 -	N/A	≥66kV	Fixed	\$ pa
transmission		onwards			Demand	\$/kVA pa
					Usage - peak	c/kWh
					Usage - off peak	c/kWh

Source: Powercor

2.3 kVA demand tariff

The following section outlines the kVA tariff policy regarding rolling demand, calculation of the tariff components, power factor correction and demand resets.

2.3.1 Rolling demand

The rolling 12 month kVA demand will take effect immediately looking back 12 months; therefore the July 2016 bill will be based on the maximum kVA over the period 1 August 2015 to 31 July 2016.

Greenfield sites connected prior to 1 July 2016 will be set up on a kW tariff and will transition to the appropriate kVA tariff on the 1 July 2016. The demand will be measured kVA from energisation date to the end date of the bill, until 12 months of history is available when it will revert to a 12 month rolling demand.

2.3.2 Demand resets

There are no changes in our current process for demand resets which follows the deemed electricity distribution contract. Temporary increases in demand at a supply point is allowed at our discretion if there is a specific, short term need, such as commissioning a new plant.

Large customers that have moved into a premise will not receive an automatic demand reset. If a customer wishes to reset the demand, they will need to negotiate a new maximum demand with us. If a customer does not provide adequate notification they will, by default, continue with the previous arrangement.

2.3.3 Power factor correction

Customers installing power factor correction equipment will need to be cognisant of their obligations under the Victorian Electricity Distribution Code to keep harmonic distortion and power factor within prescribed levels. Power factor correction equipment has the potential to exacerbate harmonic distortion and can cause a leading power factor during times of low demand if the equipment is not designed properly.

If a customer installs power factor correction equipment, they may apply for a demand reset from the date of commissioning of the equipment. The demand reset will only be granted where there is an observable improvement in power factor. Seasonal demand profiles will also be taken into account.

2.3.4 Meter data (Q data stream - kVARh)

If no Q (kVARh) meter data is received (either null or zero), kVARh will be counted as zero.

2.3.5 Calculation of the kVA tariff for a standard calendar month

Table 2.10 Calculation of the kVA tariff for a standard calendar month

kVA tariff components	Calculation
Fixed charge(Annual charge (\$) × number of days in month / number of days in the year	
Demand charge	(\$ per kVA pa x 12 month rolling maximum kVA) / 12
Peak usage charge cents per peak kWh x peak kWh in month / 100	
Off peak usage charge	cents per off-peak kWh x off-peak kWh in month / 100

Source: Powercor

2.4 Expected network price trends 2016-2020

Tariff structures over 2017-2020 will be subject to the AER's approval of our Tariff Structure Statement which is due by July 2016. We have proposed that a demand charge be introduced into low voltage residential and small business tariffs (excluding unmetered supplies). The table below assumes that the AER approves our proposed Tariff Structure Statement which was submitted to the AER on 25 September 2015.

Table 2.11 Indicative relative charging parameter movement in the 2016-2020 regulatory control period

Distribution tariff	Fixed charge	Peak energy rate	Shoulder energy rate	Off peak energy rate	Demand rate
Residential flat	\rightarrow	\checkmark			\uparrow
Residential ToU	\rightarrow	\checkmark		\rightarrow	\uparrow
Residential flexible pricing	\rightarrow	\checkmark	\checkmark	\rightarrow	\uparrow
Controlled load				\rightarrow	
Small business flat	\rightarrow	\checkmark		\rightarrow	\uparrow
Small business ToU	\rightarrow	\checkmark		\rightarrow	\uparrow
Small business flexible pricing	\rightarrow	\checkmark	\checkmark	\rightarrow	\uparrow
LLV business (kW)	Not applicable as tariff will be closed from 1 July 2016				

Distri	bution tariff	Fixed charge	Peak energy rate	Shoulder energy rate	Off peak energy rate	Demand rate
HV bus	siness (kW)					
Sub-tra	ansmission (kW)					
LLV bu	siness (kVA)	\uparrow	\downarrow		\downarrow	\rightarrow
HV bus	siness (kVA)	\uparrow	\checkmark		\downarrow	\rightarrow
Sub-tra	ansmission (kVA)	\uparrow	\checkmark		\downarrow	\rightarrow
Legen	ıd					
\uparrow	Increase relative to th	e average network	price movement.			
\checkmark	Decrease relative to the average network price movement.					
\rightarrow	No anticipated change relative to the average network price movement.					
	A blank cell indicates t	hat the correspond	ling charging param	eter is not applicabl	e for a particular tai	riff.

Source: Powercor

Distribution charges 3



3 Distribution charges

This chapter demonstrates how our distribution tariffs for 2016 comply with the requirements of the Rules and the preliminary determination in respect of the control mechanism and pricing principles.

It should be noted that the information and comparisons in this chapter relate solely to distribution tariffs. Our final network charges are bundled charges that contain distribution charges, designated pricing proposal charges and recovery of jurisdictional scheme amounts.

A discussion of designated pricing proposal charges and jurisdictional scheme amounts is set out in chapter 4 and chapter 5, respectively.

3.1 Control mechanism

For the 2016-2020 regulatory control period, our standard control services will be subject to a revenue cap form of control whereas previously our standard control services were subject to a weighted average price cap (**WAPC**) form of control. Attachment 1 of the AER's preliminary determination contains the annual revenue requirements (**ARR**) for each year of the 2016-2020 regulatory control period. When calculating the ARRs for each year, the AER takes into consideration the various costs facing the service provider and the trade-offs and interactions between these costs, service quality and across years.

The distributor must propose prices and quantity estimates for a particular year and demonstrate that they do not result in expected revenue which exceeds the total annual revenue allowance for that year. This includes a true-up for any under or over recovery of revenue two years prior. Attachment 14 of the AER's preliminary determination sets out the formulae for calculating the total annual revenue allowance.

3.2 2016 prices for standard control services

3.2.1 Revenue cap formulae

The AER has determined our revenues must be consistent with the following total annual revenues formulae and side constraint:

Re	venue cap formulae	
1	$TAR_t \ge \sum_{i=1}^n \sum_{j=1}^m p_t^{ij} q_t^{ij}$	i=1,,n and j=1,, m and t=1,,5
2	$TAR_t = AAR_t + I_t + T_t + B_t$	t= 1, 2,, 5
3	$AAR_t = AR_t(1+S_t)$	t=1
4	$AAR_t = AAR_{t-1}(1 + \Delta CPI_t)(1 - X_t)(1 + S_t)$	t=2,,5

Source: AER

where:

 TAR_t is the total annual revenue in year t

 p_t^{ij} is the price of component "j" of tariff "i" in the year t

- q_t^{ij} is the forecast quantity of component "j" of tariff "i" in year t
- AAR_t is the adjusted annual smoothed revenue requirement for year t
- I_t is the annual adjustment f-factor scheme amount in year t. This amount will be calculated as per the method set out in attachment 18 f-factor scheme
- T_t is the final carryover amount from the application of the Demand Management Incentive Scheme (**DMIS**) from the 2011-15 regulatory period. This amount will be calculated using the method set out in the DMIS and will be deducted from/added to allowed revenue in the 2017 pricing proposal
- B_t is the sum of:
 - the recovery of license fee charges by the Victorian Essential Services Commission indexed by one and a half years of interest, calculated using the following method:

Table 3.2 License fee recovery

License fee recovery	
	$L_{t-1}(1 + WACC_{t-1})(1 + WACC_{t-2})^{1/2}$

Source: AER

where:

- L_{t-1} are the licence fees paid by Powercor to the Victorian Essential Services Commission in the financial year ending in June of regulatory year t-1
- WACC is the approved nominal weighted average cost of capital (WACC) for the relevant regulatory year
 - any under or over recovery of actual revenue collected through DUoS charges in regulatory year t-2 as calculated using the method in appendix A, attachment 14 of the AER's preliminary determination
 - the AER approved pass through amounts (positive or negative) with respect to regulatory year t
- AR_t is the annual smoothed revenue in the post tax revenue model (**PTRM**) for year t (where t is the first year of the 2016-20 regulatory period)
- S_t is the s-factor determined in accordance with the service target performance incentive scheme (**STPIS**) for regulatory year t
- ΔCPI_t is the annual percentage change in the Australian Bureau of Statistics (ABS) consumer price index (CPI) All groups, weighted average of eight capital cities from the June quarter in years t-2 to the June quarter in year t-1, calculated using the following method:

The ABS CPI all groups, weighted average of eight capital cities for June quarter in regulatory year t-1

divided by

the ABS CPI all groups, weighted average of eight capital cities for June quarter in regulatory year t-2 minus one.

 X_t is the X factor for each year of the 2016-2020 regulatory control period as determined in the PTRM, and annually revised for the return on debt update in accordance with formula specified in attachment 3 of the AER preliminary determination - rate of return - calculated for the relevant year Since we will be subjected to a revenue cap form of control mechanism for the first time, there will be no adjustments for under or over recovery of revenue until regulatory year t is 2018.

The derivation of the TAR constraint is presented in the AER's annual tariff model template provided for this purpose.

3.3 Under and over account

The following section will demonstrate our compliance with the DUoS under and over account for the most recently completed regulatory year (t-2) and the next regulatory year (t).

We must achieve an expected zero balance on our DUoS unders and overs in our pricing proposal. The following section will demonstrate our compliance with the 2016 DUoS.

Since we will be subjected to a revenue cap form of control mechanism for the first time, there will be no adjustments for under or over recovery of revenue until regulatory year t is 2018.

The proposed prices for each year t are based on the TAR for year t.



	Year t-2 (actual)	Year t (forecast)
(A) Revenue from DUoS charges		611,972
(B) Less TAR for regulatory year =	0	611,973
+ Adjustment annual smoothed revenues (AAR_t)		614,406
+ F-factor scheme amount (t)		-1,530
+ DMIS carryover amount (Tt)		0
+ Sum of annual adjustments (Bt) =		-903
+DUoS revenue under/over recovery approved		0
+ License fee recovery		97
+ Approved pass through amounts		-1,000
(A minus B) Under/over recovery of revenue for regulatory year	0	-1
DUoS under and overs account		
Nominal WACC t-2 (per cent)	9.05%	
Nominal WACC t-1 (per cent)	9.20%	0
Opening balance	0	0
Under/over recovery of revenue for regulatory year	0	0
Interest on under/over recovery for 2 regulatory years	0	
Closing balance	0	-1

Source: Powercor

3.4 Weighted average revenue

The following table sets out the expected weighted average revenue for standard control services for each tariff class in accordance with clause 6.18.2(b)(5) of the Rules.

Table 3.4 Weighted average revenue

Tariff class	2015 $p_{t-1}q_t$ \$'000	2016 P _t q _t \$'000
Residential	291,754	268,950
Small commercial	173,440	149,293
Large low voltage	136,763	139,482
High voltage	49,888	47,675
Sub-transmission	5,283	6,573

Source: Powercor

3.5 Tariff class side constraints

The side constraint formula the AER has determined for us to apply to our standard control services for the next regulatory control period does not apply to 2016. Nevertheless, the side constraint formula which will apply in subsequent years of the regulatory control period is set out below.

Table 3.5 AER side constraint formula

Side constraint formula $\frac{\sum_{i=1}^{n} \sum_{j=1}^{m} d_{t}^{ij} q_{t}^{ij}}{\sum_{i=1}^{n} \sum_{j=1}^{m} d_{t-1}^{ij} q_{t}^{ij}} \le (1 + \Delta CPI_{t}) \times (1 - X_{t}) \times (1 + 2\%) \times (1 + S_{t}) \times I_{t}' \times T_{t}' \times B_{t}'$

Source: AER

Where each tariff class has "n" tariffs, with each up to "m" components, and where:

 d_t^{ij} is the proposed price for component "j" of tariff "i" for year t

 d_{t-1}^{ij} is the price charged for component "j" of tariff "i" in year t-1

 q_t^{ij} is the forecast quantity of component "j" of the tariff "i" in year t

 ΔCPI_t is the annual percentage change in the ABS CPI All Groups, Weighted Average of the Eight Capital Cities from the June quarter in year t-2 to the June quarter in year t-1, calculated using the following method:

The ABS CPI All Groups, Weighted Average of Eight Capital Cities for the June quarter in regulatory year t-1

divided by

The ABS CPI All Groups, Weighted Average of Eight Capital Cities for the June quarter in regulatory year t-2

minus one

- X_t the X factor for each year of the 2016–20 regulatory control period as determined in the PTRM, and annually revised for the return on debt update in accordance with the formula specified in attachment 3—rate of return—calculated for the relevant year. If X>0, then X will be set equal to zero for the purposes of the side constraint formula
- S_t is the s-factor determined in accordance with the STPIS for regulatory year t
- I'_t is the annual percentage change from the f-factor scheme amount in year t. This amount will be calculated as per the method set out in attachment 19—f-factor scheme
- T'_t is the annual percentage change from the final carryover amount from the application of the DMIS from the 2011–15 regulatory control period. This amount will be calculated using the method set out in the DMIS and will be deducted from/added to allowed revenue in the 2017 pricing proposal
- B'_t is the annual percentage change from the sum of:
 - the recovery license fee charges by the Victorian Essential Services Commission indexed by one and a half years of interest, calculated using the following method:

Table 3.6License fee recovery

License fee recovery

 $L_{t-1}(1 + WACC_{t-1})(1 + WACC_{t-2})^{1/2}$

Source: AER

where

- L_{t-1} are the licence fees paid by Powercor to the Victorian Essential Services Commission in the financial year ending in June of regulatory year t-1
- *WACC* is the approved nominal weighted average cost of capital for the relevant regulatory year
- any under or over recovery of actual revenue collected through DUoS charges in regulatory year t-2 as calculated using the method in appendix A of attachment 14 of the preliminary determination
- the AER approved pass through amounts (positive or negative) with respect to the regulatory year t

With the exception of the CPI, X factor and S factor, the percentage for each of the other factors above can be calculated by dividing the incremental revenues (as used in the total annual revenue formula) for each factor by the expected revenues for regulatory year t–1 (based on the prices in year t–1 multiplied by the forecast quantities for year t).

3.6 Compliance with pricing principles

This section demonstrates our compliance with the pricing principles set out in clause 6.18.5 of the Rules, which requires us to ensure that the revenue recovered for each tariff class lies between:

- an upper bound, representing the stand-alone cost of serving the customers who belong to that class; and
- a lower bound, representing the avoidable cost of not serving those customers.

The stand-alone and avoidable cost methodologies are described in detail in attachment A of this pricing proposal. These approaches are used to calculate the revenues for each standard control services tariff class

associated with each cost methodology. These costs are compared with the weighted average revenue derived from our proposed tariffs.

3.6.1 Definition of stand-alone and avoidable costs

These two categories of cost may be defined as follows:

- the stand-alone cost of serving a tariff class is defined as the cost of developing and operating distribution
 infrastructure in order to serve the tariff class in question. Stand-alone cost is a forward looking concept and
 considers the costs of entry based on current market conditions and technology. Where the network
 business recovers more revenue than the stand-alone cost of serving a tariff class, it follows that a
 hypothetical alternate supplier may enter the market and supply that particular tariff class. Prices above the
 stand-alone cost could not therefore be sustained in an effectively competitive market and may create the
 possibility of efficient bypass of the existing infrastructure; and
- The avoidable cost for a tariff class is defined as the cost that would be avoided should the distribution business no longer serve that specific tariff class (whilst all other tariff classes remained supplied). If a tariff class were to be charged below the avoidable cost, it would be economically beneficial for the business to stop supplying that tariff class as the associated costs would exceed the revenue obtained from the customer. Further, where avoidable costs are higher than revenue recovered, the associated tariff levels may also result in inefficient levels of consumption, which therefore provides a rationale for having avoidable costs as a lower bound.

There are two alternative concepts that could be used to calculate these costs:

- to ignore the sunk nature of the existing network and estimate the costs which would be associated with an
 optimally designed network, constructed to supply standard control services to the tariff class(es) concerned;
 or
- to base the estimation of costs on existing network configuration, to provide standard control services to the tariff class(es) concerned.

The Rules do not prescribe the methodology that should be used to calculate the stand-alone and avoidable costs of tariff classes of the network. We have chosen to base our cost estimations on the second concept, with hypothetical modification of the existing network, rather than by devising and costing optimal new network structures. This has been done for two reasons:

- to avoid the substantial resource requirements that would be involved in a full network redesign; and
- in recognition that the economic regulatory framework for distribution supports the existence and value of existing (sunk) network investments and does not support the optimisation of existing networks.

Stand-alone costs

Stand-alone costs comprise both the capital and operating costs of service provision. The stand-alone network capital cost for each tariff class was derived from an estimate of the proportions of the cost of providing network infrastructure that would need to remain in place to service the load in each of the tariff classes in turn if the other tariff classes were no longer required to be supplied. The stand-alone operating cost for a tariff class has been estimated as the total of all operating cost less the avoidable operating costs of serving all the other tariff classes.

Avoidable costs

In similar manner to the stand-alone cost, the avoidable cost associated with each of the tariff classes were derived from an estimate made of the network cost that could be avoided, in the event that each of the tariff classes were no longer served.

3.6.2 Compliance with Rules clause 6.18.5(a)

The revenue expected to be recovered from each of our tariff classes in 2016 is compared with the stand-alone and avoidable costs calculated in section 3.6.1, in the following table:

Table 3.7Stand-alone and avoidable distribution network costs (\$'000)

Tariff class	Avoidable cost \$000, (nominal)	Tariff revenue \$000, (nominal)	Stand-alone cost \$000, (nominal)
Residential	84,510	268,950	420,135
Small commercial	39,502	149,293	336,739
Large low voltage	14,718	139,482	248,111
High voltage	4,268	47,675	202,589
Sub-transmission	855	6,573	167,413

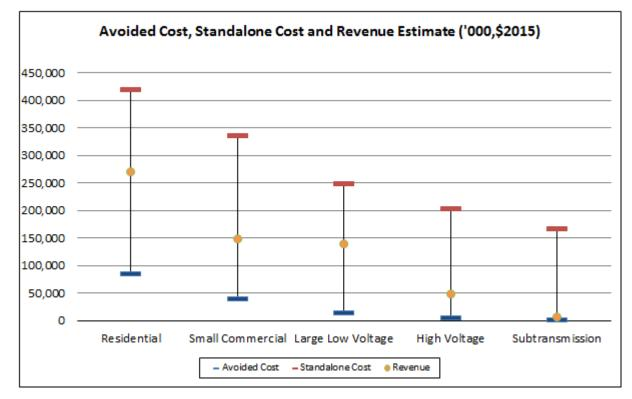
Source: Powercor

3.7 Long run marginal costs

Long run marginal cost (**LRMC**) is a measure of the change in the forward looking costs as output increases when all factors of production including plant and equipment are variable. The LRMC will relate broadly to the annualised cost of augmenting capacity (in case of electricity, at a particular voltage, at a particular location, at a particular time), generally per unit of additional capacity provided.

We have estimated our LRMC for each tariff class by annualising our cost of augmenting capacity (measured by the marginal cost of reinforcement) and scale growth in operating and maintenance costs associated with network augmentation, per unit of additional capacity provided.

A comparison of the stand-alone, avoidable, LRMC and 2016 tariff rates for our tariff classes is shown in the following figure:





Source: Powercor

It can be noted that:

- the 2016 prices for each network tariff class fall within the bounds of the stand-alone and avoidable costs and hence are subsidy-free; and
- the LRMC of each tariff class determined from the approach described above yields a cost that does not vary greatly from that expected to be recovered through the 2016 prices in the case of the major business and high voltage business tariff classes.

3.8 Application of the LRMC to price formulation

As required by clauses 6.18.5(b)(1) and 6.18.5(c) of the Rules, we have taken into account the calculated values of LRMC, in establishing the charging parameters for each of our 2016 network tariffs.

Charging parameters of tariffs that are related to volume may be expected to influence customers' consumption decisions. Those parameters are:

- monthly demand;
- peak period energy; and
- to a much less significant extent, anytime energy.

We note that the LRMC is less than the expected revenue for each tariff class. This indicates that tariffs are set in such a way that there is no concern to be raised regarding cross subsidies across tariff classes.

Our 2016 tariffs have therefore been established in compliance with the provisions of clauses 6.18.5(b)(1) and 6.18.5(c) of the Rules.

3.9 Transaction costs

Clause 6.18.5(b)(2)(i) of the Rules requires us to have regard to the transaction costs arising from our network tariffs, by limiting the complexity of tariff structures and the number of charging parameters within each tariff. The charging parameters applicable to each tariff are provided in section 2.2 of this pricing proposal.

From 1 July 2016, the kW maximum demand charge will be replaced with a 12 month rolling kVA demand charge. This has resulted in the removal of the minimum billable demand and introduction of a fixed charge. Tariffs for large low voltage, high voltage and sub-transmission customers will be consolidated from 12 to 4. This change should reduce transaction costs and simplify tariffs for customers.

3.10 Customer response to price signals

In accordance with clause 6.18.5(b)(2)(ii) of the Rules, we are required to have regard to the ability of our customers to respond to the price signals provided by our network tariffs. The efficiency gains of marginal cost pricing are realised when a tariff based on the marginal cost of supply induces the customer to make behavioural change.

To the extent possible within the limitations imposed by network tariff structures and metering constraints, we signal the LRMC of supply through those tariff charging parameters with the greatest price elasticity of demand, namely the variable consumption charges that are based on the customers energy use and maximum demand.

Designated pricing proposal charges



4 Designated pricing proposal charges

4.1 Unders and overs

The following section will demonstrate our compliance with the designated pricing proposal charges (**DPPC**) unders and overs account for the most recently completed regulatory year (t-2) and the next regulatory year (t).

In addition, the following section will demonstrate our compliance with the 2016 DPPC where we must achieve an expected zero balance on our DPPC unders and overs in our pricing proposal.

There will be no adjustments for under or over recovery of revenue until regulatory year t is 2018.

Table 4.1 Designated pricing proposal charges unders and overs account (\$'000, nominal)

	Year t-2 (actual)	Year t (forecast)
(A) Revenue from designated pricing proposal charges (DPPC)		157,986
(B) Less DPPC related payments for regulatory year =		157,986
+ DPPC charges to be paid to TNSP		175,463
+ Avoided TUoS payments		2,980
+ DPPC revenue under/over recovery approved		-20,457
(A minus B) Under/over recovery of revenue for regulatory year	0	0
DPPC unders and overs account		
Nominal WACC t-2 (per cent)	9.05%	
Nominal WACC t-1 (per cent)	9.20%	
Opening balance	0	0
Under/over recovery of revenue for regulatory year	0	0
Interest on under/over recovery for 2 regulatory years	0	n/a
Closing balance	0	0

Source: Powercor

4.2 Maximum transmission revenue control

In accordance with 6.18.2(b)(6) and 6.18.7 of the Rules, attachment B of this pricing proposal provides the information specific to compliance with these requirements.

This same control mechanism will be used for the recovery of designated pricing proposal charges rather than just transmission use of system services.


The total designated pricing proposal service charges allocated to network tariffs aligns with the total estimated designated pricing proposal charges to be paid by us, adjusted for any prior period corrections and adjusted for the time value of money.

4.3 Designated pricing proposal charges tariffs for 2016

Our DPPC tariffs are included in the bundled network use of system (**NUoS**) rates. The charging parameters associated with DPPC tariffs are shown in section A.1 of this pricing proposal.

DPPC charges are billed at the same frequency as the relevant tariff for standard control services.

Jurisdictional 5 scheme charges



5 Jurisdictional scheme charges

5.1 **Unders and overs**

In accordance with clause 6.18.7 of the Rules, we submit an approach to jurisdictional scheme charges which settles under and over recovery from previous years. (Refer to attachment B of this pricing proposal for the detailed calculations).

The following section demonstrates our compliance with the jurisdictional scheme unders and overs account for the most recently completed regulatory year (t-2) and the next regulatory year (t) set out in attachment 14, section C of the AER's preliminary determination.

In addition, the following section demonstrates our compliance with the 2016 jurisdictional scheme where we must achieve an expected zero balance on our jurisdictional scheme unders and overs in our pricing proposal.

There will be no adjustments for under or over recovery of revenue until regulatory year t is 2018.

Table 5.1 Jurisdictional scheme amounts unders and overs account (\$'000, no	ominal)	
	Year t-2 (actual)	Year t (forecast)
(A) Revenue from jurisdictional schemes		32,308
(B) Less jurisdictional scheme payments for regulatory year =		32,308
+ Jurisdictional scheme 1 payments		35,544
+ Jurisdictional scheme 2 payments		0
+ Jurisdictional scheme amounts revenue under/over recovery approved		-3,236
(A minus B) Under/over recovery of revenue for regulatory year	0	0
Jurisdictional scheme amount unders and overs account		
Nominal WACC t-2 (per cent)	9.05%	
Nominal WACC t-1 (per cent)	9.20%	
Opening balance	0	0
Under/over recovery of revenue for regulatory year	0	0
Interest on under/over recovery for 2 regulatory years	0	n/a
Closing balance	0	0
	·	

Ta

5.2 Jurisdictional scheme eligibility

In accordance with the rule requirement clause 6.18.7A(e)(1)(iv), we submit that the Victorian Premium Feed-in tariff (**PFiT**) scheme fulfils the criteria for eligibility as a jurisdictional scheme.

In the National Electricity (Victoria) Act 2005, the Victorian Transitional Feed-in tariff (TFiT) is considered a jurisdictional scheme in accordance with rule requirement clause 6.18.7A(d)(1). We submit that the Victorian TFiT scheme fulfils the criteria for eligibility as a jurisdictional scheme.

The key principles of our Jurisdictional Scheme tariff methodology are:

- the total jurisdictional scheme revenue allocated to network tariffs aligns with the total estimated charge to be paid by us, adjusted for any overs and unders from previous regulatory years and also adjusted for the time value of money; and
- charges are allocated to tariffs in a manner that reflects the customers that the scheme serves.

5.3 Charging parameters

Our jurisdictional scheme recovery tariffs are included in the bundled NUoS rates. The charging parameters associated with jurisdictional scheme cost recovery tariffs are shown in section A.1 of this pricing proposal.

Jurisdictional scheme cost recovery charges are billed at the same frequency as the relevant tariff for standard control services.

Alternative 6



6 Alternative control services

We have constituted a single separate tariff class named alternative control services. This single tariff class has been defined to encompass all fee based and quoted services (excluding metering customers).

Clause 6.18.5 of the Rules sets out the pricing principles that must be complied with in respect of each tariff class, including a tariff class within the classification of alternative control services.

All customers for direct control services are members of the alternative control services tariff class. There has, therefore, been no classification of customers as all charges apply to all customers. Thus the requirements of clause 6.18.3 of the Rules have been satisfied.

The tariff classes that are to apply for the 2016 regulatory year, the proposed tariffs for each tariff class and, for each proposed tariff, the charging parameters and the elements of service to which each charging parameter relates is set out in appendix B of this pricing proposal. This satisfies the requirements of clause 6.18.2(b)(1), (2), and (3) of the Rules.

6.1 Tariff classes

Our metering tariff classes are:

- single phase meter;
- three phase direct connected meter; and
- three phase CT connected meter.

We have constituted a single separate tariff class named 'public lighting alternative control services'.

We have constituted a single separate tariff class named 'ancillary alternative control services'. This single tariff class has been defined to encompass all fee-based and quoted services.

6.2 Stand alone and avoidable costs of alternative control services

Clause 6.18.5(a) of the Rules requires the revenue of each tariff class to lie on or between the stand-alone and avoidable costs of serving the customers in the tariff class.

The 'bottom-up' methodology, used to determine the costs of alternative control services in respect of each of the tariffs, reflects the recovery of expected costs to provide a uniform service. The recovery consists entirely of variable costs. This methodology therefore delivers revenue from the alternative control services tariff class that reflects the cost that would be avoided by not serving those customers.

Furthermore, given that alternative control services customers are subject to variable services, stand-alone costs have been assessed as being equal to the revenue from the alternative control services metering services tariff class.

Our alternative control services class therefore meets the requirements of clause 6.18.5(a) of the Rules.

6.3 Long run marginal costs and revenue recovery

Clause 6.18.5(b) of the Rules requires each charging parameter for a tariff class to take into account the LRMC of providing that service.

The non-public lighting alternative control services are entirely related to operating and maintenance costs, i.e. the price signalling reflects the short term expenditure incurred in providing the service. In essence there are no long run costs associated with the provision of these services. Additionally, the charges have been developed using a bottom-up methodology which reflects the actual costs of providing the service, therefore the revenue directly reflects the costs of providing such services. This satisfies the requirement to reflect the LRMC of providing the service.

The tariffs for alternative control services were determined having regard to the variable transaction costs associated with the services relevant to each tariff. As noted by the AER in the preliminary determination, we created tariffs to ensure that the tariffs relevant to customers most likely to respond to price signals are explicitly cost reflective.

Thus the requirements of clause 6.18.5(b)(1) and (2) of the Rules have been satisfied.

Our alternative control services each have a single charging parameter that recovers the whole of the expected revenue. As a consequence, clause 6.18.5(c) of the Rules is not applicable.

6.4 Compliance with the AER determination

In accordance with the preliminary determination made by the AER under clause 6.12.1(13) of the Rules, we have demonstrated compliance with the control mechanism for alternative control services by providing, as part of this pricing proposal, the proposed tariffs that correspond to the price terms contained in the control mechanism equation.

The control mechanism equation applicable to our alternative control services tariff class for the next regulatory control period is set out in attachment 16 of the AER's preliminary determination. Appendix B sets out the alternative control services tariffs.

Clause 6.18.2(b)(5) of the Rules seeks advice on the nature of any adjustments to the tariffs during the course of the regulatory year. The structure of the tariffs disclosed in appendix B has been set for the 2016-2020 regulatory control period and we do not expect this structure to change. However, each year as part of the Annual Pricing Proposal, tariffs are adjusted by an X factor and CPI which was approved by the AER in the preliminary and substitute determinations. Adjustments outside of those determined in the preliminary and substitute determinations are not expected during the regulatory period.

6.4.1 Ancillary services form of control formulas

The form of control formulas for ancillary services set out in the preliminary determination are reproduced below:

Ancillary services	Form control formula
	$ar{p}_t^i \ge p_t^i$ i=1,,n and t=2,3,4,5 $ar{p}_t^i = ar{p}_{t-1}^i (1 + CPI_t)(1 - X_t^i)$
Quoted services	Price = Labour + Contractor Services + Materials

Table 6.1 Ancillary services form of control formulas

Source: AER

Where:

 \bar{p}_t^i is the cap on the price of service i in year t

 p_t^i is the price of service i in year t

*CPI*_t is the annual percentage change in the ABS CPI All Groups, Weighted Average of Eight Capital Cities for June quarter in regulatory year t-1

divided by

is the annual percentage change in the ABS CPI All Groups, Weighted Average of Eight Capital Cities for June quarter in regulatory year t-2

minus one.

 X_t^i is the X factor for service i in year t set in table 6.2.

Labour consists of all labour costs directly incurred in the provision of the service which may include labour oncosts, fleet on-costs and overheads. Labour is escalated annually by $(1 + \Delta CPI_t)(1 - X_t)$

Table 6.2 AER preliminary determination on X factors for each year of the 2016-2020 period (percent)

Year	2017	2018	2019	2020
X factor	-0.80	-1.28	-1.48	-1.37

Source: AER

6.4.2 Metering form of control formulas

The form of control formulas for metering set out in the preliminary determination are reproduced below:

Table 6.3	Metering form of control formula	
-----------	----------------------------------	--

Metering	Form control formula
Annual metering charges revenue cap formula	$TARM_{t} \geq \sum_{i=1}^{n} \sum_{j=1}^{m} p_{t}^{ij} q_{t}^{ij}$ i=1,,n and j=1, m and t=1,,5 $TARM_{t} = AR_{t} + T_{t} + B_{t}$ t=1,2,,5
	$AR_t = AR_{t-1}(1 + \Delta CPI_t)(1 - X_t)$ t=1,2,,5

Source: AER

 $TARM_t$ is the total annual revenue for annual metering charges in year t.

- p_t^{ij} is the price of component 'j' of metering service 'i' in year t.
- q_t^{ij} is the forecast quantity of component 'j' of metering service 'i' in year t.
- AR_t is the annual revenue requirement for year t. When year t is the first year of the 2016–20 regulatory control period, AR_t , is the annual revenue requirement in the annual metering charges PTRM for year t.
- T_t is equal to zero for all years except 2017 and is a once off adjustment to 2017 charges for the unders and overs recoveries relating to Advanced Metering Infrastructure actual revenues and actual costs incurred in 2014 and 2015.
- B_t is the sum of annual adjustment factors in year t as calculated in the unders and overs account in appendix B.
- AR_{t-1} is the annual revenue requirement for year t-1.
- ΔCPI_t is the annual percentage change in the ABS CPI All Groups, Weighted Average of Eight Capital Cities from the June quarter in year t-2 to the June quarter in year t-1, calculated using the following method:

The ABS CPI All Groups, Weighted Average of Eight Capital Cities for the June quarter in regulatory year t–1

divided by

The ABS CPI All Groups, Weighted Average of Eight Capital Cities for the June quarter in regulatory year t–2

minus one.

 X_t is the X factor for each year of the 2016–20 regulatory control period as determined in the annual metering charges PTRM.

6.5 Metering tariff class side constraints

The side constraint formula the AER has determined for us to apply to our metering services for the next regulatory control period does not apply to 2016. Nevertheless, the side constraint formula which will apply in subsequent years of the regulatory control period is reproduced below:

Table 6.4 Metering tariff class side constraints

Side constraints

$$p_t^i \le p_{t-1}^i (1 + \Delta CPI_t) (1 - X_t^i) (1 + 2\%) + T_t' + B_t'$$

Source: AER

Where:

 p_t^i is the price of annual metering charges service 'i' in year t

- p_{t-1}^i is the price of annual metering charges service 'i' in year t-1
- ΔCPI_t is the annual percentage change in the ABS CPI All Groups, Weighted Average of Eight Capital Cities from the June quarter in year t-2 to the June quarter in year t-1, calculated using the following method:

The ABS CPI All Groups, Weighted Average of Eight Capital Cities for the June quarter in regulatory year t–1

divided by

The ABS CPI All Groups, Weighted Average of Eight Capital Cities for the June quarter

in regulatory year t-2

minus one.

- X_t is the X factor for each year of the 2016–20 regulatory control period as determined in the annual metering charges PTRM
- T'_t is the annual percentage change for the unders and overs recoveries relating to Advanced Metering Infrastructure actual revenues and actual costs incurred in 2014 and 2015. It is equal to zero for all years except 2017 and is a once off adjustment to 2017 charges
- B'_t is the annual percentage change from the sum of annual adjustment factors in year t as calculated in the unders and overs account in appendix B

With the exception of the CPI and the X factor, the percentage for each of the other factors above can be calculated by dividing the incremental revenues (as used in the total annual revenue formula) for each factor by

the expected revenues for regulatory year t-1 (based on the prices in year t-1 multiplied by the forecast quantities for year t).

6.6 Public lighting operation, maintenance and replacement

The control mechanism for public lighting was implemented through a public lighting model under a building block approach. We have submitted our public lighting operation, maintenance and replacement (**OM&R**) prices in accordance with the AER's preliminary determination.

6.7 Publication of Tariff information

We have put in place mechanisms to ensure compliance with clause 6.18.9 of the Rules. Appendix A which contains the tariff classes that are to apply for the 2016 regulatory year, the proposed tariffs for each tariff class and, for each proposed tariff, the charging parameters and the elements of service to which each charging parameter relates will be available on our website, www.powercor.com.au.

Standard control services tariffs



A.1 Tariff schedules

Table A.1 Network (NUoS) Tariff 2016

		Availab	le to new	a dinimum	Standing	Demand	Demand	Peak	Off-Peak	Summe	r Time of Use	Charges	Non-Summer Time of Use Charges			
New York Testin 2016	0.1-	custo	mers?	Minimum	charges	Charges	Charges	Charges	Charges	Peak	Shoulder	Off-Peak	Peak	Shoulder	Off-Peak	
Network Tariff 2016	Code	1 Jan - 30 Jun	1 Jul - 31 Dec	Demand kW	\$/cust pa	\$/kW pa	\$/kVA pa	c/kWh	c/kWh	c/kWh	c/kWh	c/kWh	c/kWh	c/kWh	c/kWh	
Residential Single Rate	D1	Yes	Yes		115.0000	-	-	7.9618	-	-	-	-	-	-	-	
Climate Saver	D1CS	No	No		-	-	-	10.5616	2.4373	-	-	-	-	-	-	
Climate Saver Interval	DBCS	No	No		-	-	-	10.5616	2.4373	-	-	-	-	-	-	
Residential - Flexible Pricing	P13R	Yes	Yes		115.0000	-	-	-	-	14.2951	7.1475	2.6326	14.2951	7.1475	2.6326	
Residential Docklands - Flexible Pricing	P13RDK	Yes	Yes		115.0000	-	-	-	-	7.1476	3.5738	1.3163	7.1476	3.5738	1.3163	
Climate Saver - Flexible Pricing	P13RCS	No	No		-	-	-	-	-	10.5616	-	-	2.4373	-	-	
Docklands single rate	P1DK	Yes	Yes		115.0000	-	-	7.3000	-	-	-	-	-	-	-	
Residential Two Rate 5d	D2	No	No		115.0000	-	-	12.9989	2.7623	-	-	-	-	-	-	
Docklands Two Rate 5d	D2DK	No	No		115.0000	-	-	12.1865	2.4373	-	-	-	-	-	-	
Residential Interval	D3	No	No		115.0000	-	-	12.9989	2.7623	-	-	-	-	-	-	
Residential Two Rate 5d - controlled load	D2OP	No	Yes1		-	-	-	-	2.4373	-	-	-	-	-	-	
Docklands Two Rate 5d - controlled load	D2DKOP	No	Yes ¹		-	-	-	-	2.4373	-	-	-	-	-	-	
Dedicated circuit	DD1	No	Yes		-	-	-	-	2.4373	-	-	-	-	-	-	
Hot Water Interval	D3HW	No	Yes1		-	-	-	-	2.4373	-	-	-	-	-	-	
Non-Residential Single Rate	ND1	Yes	Yes		150.0000	-	-	7.9913	-	-	-	-	-	-	-	
Non-Residential Flexible Pricing	P14G	No	No		150.0000	-	-	-	-	14.1574	3.6742	2.7556	14.1574	3.6742	2.7556	
Non-Residential Two Rate 5d	ND2	No	No		150.0000	-	-	11.9411	2.9393	-	-	-	-	-	-	
Non-Residential Interval	ND5	No	No		150.0000	-	-	11.9411	2.9393	-	-	-	-	-	-	
Non-Residential Two Rate 7d	ND3	No	No		150.0000	-	-	10.5632	2,9393	-	-	-	-	-	-	
Public Lighting	PL2	Yes	Yes		-	-	-	14.7693	4,4433	-	-	-	-	-	-	
Large Low Voltage Demand	DL	Yes	No	250	-	134,7229	-	4,7905	2.8514	-	-	-	-	-	-	
Large Low Voltage Demand C	DLC	No	No	250	-	130,7748	-	4.8080	2.7270	-	-	-	-	-	-	
Large Low Voltage Demand S	DLS	No	No	120	-	136.0178	-	5.0802	3.0236	-	-	-	-	-	-	
Large Low Voltage Demand Docklands	DLDK	Yes	No	120	-	122.0607	-	3,7283	2.7301	-	-	-	-	-		
Large Low Voltage Demand CXX	DLCXX	Yes	No	120	-	146,4326	-	5,2751	3,1083	-	-	-	-	-	-	
Large Low Voltage Demand EN.R	DLR	Yes	No	250	-	127,2450	-	4,5062	2.6963	-	-	-	-	-	-	
Large Low Voltage Demand EN.NR	DLNR	Yes	No	250	-	141.9470	-	5.0870	3.0522	-	-	-	-	-		
Large Low Voltage Demand EN.R CXX	DLCXXR	Yes	No	120	-	148,7039	-	5.0786	3.6791	-	-	-	-	-		
Large Low Voltage Demand EN.NRCXX	DLCXXNR		No	120	-	148,7039	-	5.0786	3.6791	-	-	-	-			
Large low Voltage	LLV	No	Yes		7,380	-	103.3200	4.0180	2.1320	-	-	-	-	-	-	
High Voltage Demand	DH	Yes	No	1000	-	115,4740	-	3,2243	1.0472		-	-	-	-		
High Voltage Demand A	DHA	No	No	1000		85.3678		2.6617	0.8689	-						
High Voltage Demand C	DHC	No	No	1000		113.1806	-	3.2237	1.0020							
High Voltage Demand D1	DHD1	No	No	20000	-	92.1990		2.0869	0.7051							
High Voltage Demand D2	DHD1 DHD2	No	No	8000		97.6541		1.8338	0.2461							
High Voltage Demand Docklands	DHDZ	Yes	No	1000		85.5863		2.7614	1.1930				-			
High Voltage Demand D3	DHDX	No	No	1000		89,5680		1.4268	0.7155		-					
High Voltage	HV	No	Yes	10000	44.000		91.5200	2.5520	0.9680	-	-		-			
High Voltage Docklands	HVD	No	Yes		35.200		74.8000	2.0240	0.7920	-	-	-	-			
	DSA	No	No	10000		24.0767	74.6000	3.3787	0.6794		-	-	-	-	-	
Subtransmission Demand A Subtransmission Demand G	DSA	Yes		10000	-	24.0767		3.3787		-		-		-		
Subtransmission Demand G Subtransmission Demand S	DSG	Yes No	No No	10000		24.3736	-	3.3796	0.6836	-	-	-	-	-	-	
				10000	-	24.3888	-			-	-	-	-	-	-	
Subtransmission	ST	No	Yes		238,000	-	23.8000	2.5500	0.7650	-	-	-	-	-	-	

Source: Powercor

Table A.2Distribution (DUoS) Tariff 2016

		Availab	le to new	Minimum	Standing	Demand	Demand	Peak	Off-Peak	Summe	r Time of Use	Charges	Non-Summer Time of Use Charges			
plasticular Tarix and C	0-1-	custo	mers?	Minimum	charges	Charges	Charges	Charges	Charges	Peak	Shoulder	Off-Peak	Peak	Shoulder	Off-Peak	
Distribution Tariff 2016	Code	1 Jan - 30 Jun	1 Jul - 31 Dec	Demand kW	\$/cust pa	\$/kW pa	\$/kVA pa	c/kWh	c/kWh	c/kWh	c/kWh	c/kWh	c/kWh	c/kWh	c/kWh	
Residential Single Rate	D1	Yes	Yes		115.0000	-	-	6.4748	-	-	-	-	-	-	-	
Climate Saver	D1CS	No	No		-	-	-	8.7083	1.7287	-	-	-	-	-	-	
Climate Saver Interval	DBCS	No	No		-	-	-	8.7083	1.7287	-	-	-	-	-	-	
Residential - Flexible Pricing	P13R	Yes	Yes		115.0000	-	-	-	-	11.9157	5.7752	1.8965	11.9157	5.7752	1.8965	
Residential Docklands - Flexible Pricing	P13RDK	Yes	Yes		115.0000	-	-	-	-	5.7753	2.7050	0.7656	5.7753	2.7050	0.7656	
Climate Saver - Flexible Pricing	P13RCS	No	No		-	-	-	-	-	8.7083	-	-	1.7287	-	-	
Docklands single rate	P1DK	Yes	Yes		115.0000	-	-	5.9500	-	-	-	-	-	-	-	
Residential Two Rate 5d	D2	No	No		115.0000	-	-	10.8021	2.0079	-	-	-	-	-	-	
Docklands Two Rate 5d	D2DK	No	No		115.0000	-	-	10.1042	1.7287	-	-	-	-	-	-	
Residential Interval	D3	No	No		115.0000	-	-	10.8021	2.0079	-	-	-	-	-	-	
Residential Two Rate 5d - controlled load	D2OP	No	Yes ¹		-	-	-	-	1.7287	-	-	-	-	-	-	
Docklands Two Rate 5d - controlled load	D2DKOP	No	Yes ¹		-	-	-	-	1.7287	-	-	-	-	-	-	
Dedicated circuit	DD1	No	Yes		-	-	-	-	1.7287	-	-	-	-	-	-	
Hot Water Interval	D3HW	No	Yes ¹		-	-	-	-	1.7287	-	-	-	-	-	-	
Non-Residential Single Rate	ND1	Yes	Yes		150.0000	-	-	6.5895	-	-	-	-	-	-	-	
Non-Residential Flexible Pricing	P14G	No	No		150.0000	-	-	-	-	11.9540	2.8336	2.0344	11.9540	2.8336	2.0344	
Non-Residential Two Rate 5d	ND2	No	No		150.0000	-	-	10.0258	2.1943	-	-	-	-	-	-	
Non-Residential Interval	ND5	No	No		150.0000	-	-	10.0258	2.1943	-	-	-	-	-	-	
Non-Residential Two Rate 7d	ND3	No	No		150.0000	-	-	8.8271	2.1943	-	-	-	-	-	-	
Public Lighting	PL2	Yes	Yes		-	-	-	12.4863	3.5027	-	-	-	-	-	-	
Large Low Voltage Demand	DL	Yes	No	250	-	97.0005	-	3.1490	1.7529	-	-	-	-	-	-	
Large Low Voltage Demand C	DLC	No	No	250	-	94.1579	-	3.1616	1.6633	-	-	-	-	-	-	
Large Low Voltage Demand S	DLS	No	No	120	-	97.9328	-	3.3576	1.8768	-	-	-	-	-	-	
Large Low Voltage Demand Docklands	DLDK	Yes	No	120	-	87.8837	-	2.3842	1.6655	-	-	-	-	-	-	
Large Low Voltage Demand CXX	DLCXX	Yes	No	120	-	105.4315	-	3.4979	1.9378	-	-	-	-	-	-	
Large Low Voltage Demand EN.R	DLR	Yes	No	250	-	91.6164	-	2.9443	1.6412	-	-	-	-	-	-	
Large Low Voltage Demand EN.NR	DLNR	Yes	No	250	-	102.2018	-	3.3624	1.8974	-	-	-	-	-	-	
Large Low Voltage Demand EN.R CXX	DLCXXR	Yes	No	120	-	107.0668	-	3.3564	2.3488	-	-	-	-	-	-	
Large Low Voltage Demand EN.NRCXX	DLCXXNR	Yes	No	120	-	107.0668	-	3.3564	2.3488	-	-	-	-	-	-	
Large low Voltage	LLV	No	Yes		7,380	-	74.3904	2.5928	1.2349	-	-	-	-	-	-	
High Voltage Demand	DH	Yes	No	1000	-	64.6655	-	1.8056	0.5864	-	-	-	-	-	-	
High Voltage Demand A	DHA	No	No	1000	-	47.8059	-	1.4906	0.4866	-	-	-	-	-	-	
High Voltage Demand C	DHC	No	No	1000	-	63.3812	-	1.8053	0.5611	-	-	-	-	-	-	
High Voltage Demand D1	DHD1	No	No	20000	-	51.6315	-	1.1686	0.3949	-	-	-	-	-	-	
High Voltage Demand D2	DHD2	No	No	8000	-	54.6863	-	1.0269	0.1378	-	-	-	-	-	-	
High Voltage Demand Docklands	DHDK	Yes	No	1000	-	47.9283	-	1.5464	0.6681	-	-	-	-	-	-	
High Voltage Demand D3	DHD3	No	No	10000	-	50.1581	-	0.7990	0.4007	-	-	-	-	-	-	
High Voltage	HV	No	Yes		44,000	-	51.2512	1.4291	0.5421	-	-	-	-	-	-	
High Voltage Docklands	HVD	No	Yes		35,200	-	41.8880	1.1334	0.4435	-	-	-	-	-	-	
Subtransmission Demand A	DSA	No	No	10000	-	4.6944	-	0.6588	0.1325	-	-	-	-	-	-	
Subtransmission Demand G	DSG	Yes	No	10000	-	4.7523	-	0.6589	0.1333	-	-	-	-	-	-	
Subtransmission Demand S	DSS	No	No	10000	-	4.7553	-	0.6544	0.1331	-	-	-	-	-	-	
Subtransmission	ST	No	Yes		238,000	-	4,6405	0.4972	0.1492	-	-	-	-	-	-	

Source: Powercor

Table A.3Transmission (TUoS) Tariff 2016

		Availab	e to new		Standing	Demand	Demand	Peak	Off-Peak	Summer	Time of Use	Charges	Non-Summer Time of U		Jse Charges
T 1.1 T 100 0000		custo	mers?	Minimum	charges	Charges	Charges	Charges	Charges	Peak	Shoulder	Off-Peak	Peak	Shoulder	Off-Peak
Transmission Tariff 2016	Code	1 Jan - 30 Jun	1 Jul - 31 Dec	Demand kW	\$/cust pa	\$/kW pa	\$/kVA pa	c/kWh	c/kWh	c/kWh	c/kWh	c/kWh	c/kWh	c/kWh	c/kWh
Residential Single Rate	D1	Yes	Yes		-	-	-	1.0619	-	-	-	-	-	-	-
Climate Saver	D1CS	No	No		-	-	-	1.4282	0.2835	-	-	-	-	-	-
Climate Saver Interval	DBCS	No	No		-	-	-	1.4282	0.2835	-	-	-	-	-	-
Residential - Flexible Pricing	P13R	Yes	Yes		-	-	-	-	-	1.9543	0.9472	0.3110	1.9543	0.9472	0.3110
Residential Docklands - Flexible Pricing	P13RDK	Yes	Yes		-	-	-	-	-	0.9472	0.4436	0.1256	0.9472	0.4436	0.1256
Climate Saver - Flexible Pricing	P13RCS	No	No		-	-	-	-	-	1.4282	-	-	0.2835	-	-
Docklands single rate	P1DK	Yes	Yes		-	-	-	0.9249	-	-	-	-	-	-	-
Residential Two Rate 5d	D2	No	No		-	-	-	1.7716	0.3293	-	-	-	-	-	-
Docklands Two Rate 5d	D2DK	No	No		-	-	-	1.6572	0.2835	-	-	-	-	-	-
Residential Interval	D3	No	No		-	-	-	1.7716	0.3293	-	-	-	-	-	-
Residential Two Rate 5d - controlled load	D2OP	No	Yes1		-	-	-	-	0.2835	-	-	-	-	-	-
Docklands Two Rate 5d - controlled load	D2DKOP	No	Yes1		-	-	-	-	0.2835	-	-	-	-	-	-
Dedicated circuit	DD1	No	Yes		-	-	-	-	0.2835	-	-	-	-	-	-
Hot Water Interval	D3HW	No	Yes ¹		-	-	-	-	0.2835	-	-	-	-	-	-
Non-Residential Single Rate	ND1	Yes	Yes		-	-	-	0.9846	-	-	-	-	-	-	-
Non-Residential Flexible Pricing	P14G	No	No		-	-	-	-	-	1.7862	0.4234	0.3040	1.7862	0.4234	0.3040
Non-Residential Two Rate 5d	ND2	No	No		-	-	-	1.4981	0.3279	-	-	-	-	-	-
Non-Residential Interval	ND5	No	No		-	-	-	1.4981	0.3279	-	-	-	-	-	-
Non-Residential Two Rate 7d	ND3	No	No		-	-	-	1.3190	0.3279	-	-	-	-	-	-
Public Lighting	PL2	Yes	Yes		-	-	-	1.8658	0.5234	-	-	-	-	-	-
Large Low Voltage Demand	DL	Yes	No	250	-	37.7224	-	1.2246	0.6817	-	-	-	-	-	-
Large Low Voltage Demand C	DLC	No	No	250	-	36.6169	-	1.2295	0.6468	-	-	-	-	-	-
Large Low Voltage Demand S	DLS	No	No	120	-	38.0850	-	1.3057	0.7299	-	-	-	-	-	-
Large Low Voltage Demand Docklands	DLDK	Yes	No	120	-	34.1770	-	0.9272	0.6477	-	-	-	-	-	-
Large Low Voltage Demand CXX	DLCXX	Yes	No	120	-	41.0011	-	1.3603	0.7536	-	-	-	-	-	-
Large Low Voltage Demand EN.R	DLR	Yes	No	250	-	35.6286	-	1.1450	0.6382	-	-	-	-	-	-
Large Low Voltage Demand EN.NR	DLNR	Yes	No	250	-	39,7452	-	1.3076	0.7379	-	-	-	-	-	-
Large Low Voltage Demand EN.R CXX	DLCXXR	Yes	No	120	-	41.6371	-	1.3053	0.9134	-	-	-	-	-	-
Large Low Voltage Demand EN.NRCXX	DLCXXNR		No	120	-	41.6371	-	1.3053	0.9134	-	-	-	-	-	-
Large low Voltage	LLV	No	Yes		-	-	28.9296	1.0083	0.4802	-	-	-	-	-	-
High Voltage Demand	DH	Yes	No	1000	-	50.8086	-	1.4187	0.4608		-	-		-	-
High Voltage Demand A	DHA	No	No	1000		37,5618	-	1.1712	0.3823	-	-	-	-	-	-
High Voltage Demand C	DHC	No	No	1000		49,7995	-	1.4184	0.4409	-	-	-	-	-	-
High Voltage Demand D1	DHD1	No	No	20000		40.5676	-	0.9182	0.3102	-	-	-	-	-	-
High Voltage Demand D2	DHD2	No	No	8000		42.9678	-	0.8069	0.1083	-	-	-	-	-	-
High Voltage Demand Docklands	DHDK	Yes	No	1000	-	37.6580	-	1.2150	0.5249	-	-	-	-	-	-
High Voltage Demand D3	DHD3	No	No	10000	-	39,4099	-	0.6278	0.3148	-	-	-	-	-	-
High Voltage	HV	No	Yes		-	-	40.2688	1,1229	0.4259	-	-	-	-	-	-
High Voltage Docklands	HVD	No	Yes		-	-	32.9120	0.8906	0.3485	-	-	-	-	-	-
Subtransmission Demand A	DSA	No	No	10000	-	19.3823	-	2.7199	0.5470	-	-	-	-	-	-
Subtransmission Demand G	DSG	Yes	No	10000	-	19.6213		2.7207	0.5503	-		-	-	-	-
Subtransmission Demand S	DSS	No	No	10000	-	19.6335		2.7021	0.5497		-	-		-	-
Subtransmission	ST	No	Yes	10000			19.1595	2.0528	0.6158	-	-	-	-	-	-

Source: Powercor

Table A.4 Jurisdictional Scheme (JUoS) Tariff 2016

		Availab	le to new	Minimum	Standing	Demand	Demand	Peak	Off-Peak	Summer	Time of Use	Charges	Non-Summ	er Time of U	Jse Charges
		custo	mers?		charges	Charges	Charges	Charges	Charges	Peak	Shoulder	Off-Peak	Peak	Shoulder	Off-Peak
Jurisdictional Tariff 2016	Code	1 Jan - 30 Jun	1 Jul - 31 Dec	Demand kW	\$/cust pa	\$/kW pa	\$/kVA pa	c/kWh	c/kWh	c/kWh	c/kWh	c/kWh	c/kWh	c/kWh	c/kWh
Residential Single Rate	D1	Yes	Yes		-	-	-	0.4251	-	-	-	-	-	-	-
Climate Saver	D1CS	No	No		-	-	-	0.4251	0.4251	-	-	-	-	-	-
Climate Saver Interval	DBCS	No	No		-	-	-	0.4251	0.4251	-	-	-	-	-	-
Residential - Flexible Pricing	P13R	Yes	Yes		-	-	-	-	-	0.4251	0.4251	0.4251	0.4251	0.4251	0.4251
Residential Docklands - Flexible Pricing	P13RDK	Yes	Yes		-	-	-	-	-	0.4251	0.4251	0.4251	0.4251	0.4251	0.4251
Climate Saver - Flexible Pricing	P13RCS	No	No		-	-	-	-	-	0.4251	-	-	0.4251	-	-
Docklands single rate	P1DK	Yes	Yes		-	-	-	0.4251	-	-	-	-	-	-	-
Residential Two Rate 5d	D2	No	No		-	-	-	0.4251	0.4251	-	-	-	-	-	-
Docklands Two Rate 5d	D2DK	No	No		-	-	-	0.4251	0.4251	-	-	-	-	-	-
Residential Interval	D3	No	No		-	-	-	0.4251	0.4251	-	-	-	-	-	-
Residential Two Rate 5d - controlled load	D2OP	No	Yes ¹		-	-	-	-	0.4251	-	-	-	-	-	-
Docklands Two Rate 5d - controlled load	D2DKOP	No	Yes ¹		-	-	-	-	0.4251	-	-	-	-	-	-
Dedicated circuit	DD1	No	Yes		-	-	-	-	0.4251	-	-	-	-	-	-
Hot Water Interval	D3HW	No	Yes ¹		-	-	-	-	0.4251	-	-	-	-	-	-
Non-Residential Single Rate	ND1	Yes	Yes		-	-	-	0.4172	-	-	-	-	-	-	-
Non-Residential Flexible Pricing	P14G	No	No		-	-	-	-	-	0.4172	0.4172	0.4172	0.4172	0.4172	0.4172
Non-Residential Two Rate 5d	ND2	No	No		-	-	-	0.4172	0.4172	-	-	-	-	-	-
Non-Residential Interval	ND5	No	No		-	-	-	0.4172	0.4172	-	-	-	-	-	-
Non-Residential Two Rate 7d	ND3	No	No		-	-	-	0.4172	0.4172	-	-	-	-	-	-
Public Lighting	PL2	Yes	Yes		-	-	-	0.4172	0.4172	-	-	-	-	-	
Large Low Voltage Demand	DL	Yes	No	250	-	-	-	0.4169	0.4169	-	-			-	
Large Low Voltage Demand C	DLC	No	No	250		-	-	0.4169	0.4169	-	-	-	-	-	-
Large Low Voltage Demand S	DLS	No	No	120		-		0.4169	0.4169	-		-			
Large Low Voltage Demand Docklands	DLDK	Yes	No	120		-	-	0.4169	0.4169	-	-	-			
Large Low Voltage Demand CXX	DLCXX	Yes	No	120		-	-	0.4169	0.4169	-	-		-	-	
Large Low Voltage Demand EN.R	DLCAA	Yes	No	250		-	-	0.4169	0.4169	-		-			
Large Low Voltage Demand EN.NR	DLNR	Yes	No	250		-	-	0.4169	0.4169	-		-			
Large Low Voltage Demand EN.R CXX	DLCXXR	Yes	No	120		-		0.4169	0.4169	-		-			
Large Low Voltage Demand EN.NRCXX	DLCXXN	Yes	No	120		-	-	0.4169	0.4169	-	-	-	-	-	
Large low Voltage	LLV	No	Yes	120	-	-	-	0.4169	0.4169	-					
High Voltage Demand	DH	Yes	No	1000	-	-		-	-	-	-				
High Voltage Demand A	DHA	No	No	1000	-	-	-	-	-	-	-		-	-	-
High Voltage Demand C	DHC	No	No	1000	-	-	-	-	-	-	-			-	
High Voltage Demand C	DHD1	No	No	20000	-	-	-	-	-	-	-				
	DHD1 DHD2	No	No	8000		-		-	-	-	-		-	-	
High Voltage Demand D2	DHDZ	Yes	No	1000	-	-	-	-	-	-	-		-	-	-
High Voltage Demand Docklands	DHDS	No	No	1000						-	-		-		
High Voltage Demand D3	HV	No	Yes	10000	-	-	-	-	-			-		-	-
High Voltage	HVD	No	Yes		-	-	-	-	-	-	-	-	-	-	-
High Voltage Docklands				40000											
Subtransmission Demand A	DSA	No	No	10000	-	-	-	-	-	-	-	-	-	-	-
Subtransmission Demand G	DSG	Yes	No	10000	-	-	-	-	-	-	-	-	-	-	-
Subtransmission Demand S	DSS	No	No	10000	-	-	-	-	-	-	-	-	-	-	-
Subtransmission	ST	No	Yes		-	-	-	-	-	-	-	-	-	-	-

Source: Powercor

Table A.52015 to 2016 Network (NUoS) Tariff rate change

		Availab	le to new		Standing	Demand	Demand	Peak	Off-Peak	Summer	Time of Use	Charges	Non-Summ	se Charges	
Network Tariff Rate Change (%)		custo	mers?	Minimum	charges	Charges	Charges	Charges	Charges	Peak	Shoulder	Off-Peak	Peak	Shoulder	Off-Peak
2015-2016	Code	1 Jan - 30 Jun	1 Jul - 31 Dec	Demand kW	%	(kW) %	(kVA) %	%	%	%	%	%	%	%	%
Residential Single Rate	D1	Yes	Yes		11%	-	-	-18%	-	-	-	-	-	-	
Climate Saver	D1CS	No	No		-	-	-	-9%	-10%	-	-	-	-	-	-
Climate Saver Interval	D3CS	No	No		-	-	-	-9%	-10%	-	-	-	-	-	-
Residential - Flexible Pricing	P13R	Yes	Yes		-2%	-	-		-	-20%	-7%	-8%	-20%	-7%	-8%
Residential Docklands - Flexible Pricing	P13RDK	Yes	Yes		36%	-	-	-	-	-9%	2%	1%	-9%	2%	1%
Climate Saver - Flexible Pricing	P13RCS	No	No		-	-	-	-	-	-9%	-	-	-10%	-	
Docklands single rate	P1DK	Yes	Yes		-2%	-	-	47%	-	-	-	-	-	-	-
Residential Two Rate 5d	D2	No	No		-12%	-	-	-5%	-6%	-	-	-	-	-	-
Docklands Two Rate 5d	D2DK	No	No		-10%	-	-	-26%	3%	-	-	-	-	-	-
Residential Interval	D3	No	No		-12%	-	-	-5%	-6%	-	-	-	-	-	-
Residential Two Rate 5d - controlled load	D2OP	No	Yes ¹			-	-	-	-17%	-	-	-	-	-	-
Docklands Two Rate 5d - controlled load	D2DKOP	No	Yes ¹		-	-	-	_	3%	-	-	-	-	-	
Dedicated circuit	DD1	No	Yes		-	-	-		-20%	-	-	_	-	-	
Hot Water Interval	D3HW	No	Yes ¹		-	-	-		-20%	-	-	_	-	-	
Non-Residential Single Rate	ND1	Yes	Yes		59%			-17%							
Non-Residential Flexible Pricing	P14G	No	No		5%			-17/0		-8%	-2%	0%	-8%	-2%	0%
Non-Residential Two Rate 5d	ND2	No	No		24%	-	-	47%	- 8%	-070	-2.70	070	-070	-2.70	0%
Non-Residential Interval	ND5	No	No		24%	-	-	47%		-	-	-	-	-	
Non-Residential Two Rate 7d	ND3	No	No		11%	-	-	39%	1%	-	-	-	-	-	
	PL2	Yes	Yes		11%	-	-	-8%		-	-	-	-	-	
Public Lighting	DL				-	-	-	-670	-670	-	-	-	-	-	
Large Low Voltage Demand		Yes	No		-	-5%	-			-	-	-	-	-	
Large Low Voltage Demand C	DLC	No	No		-	-5%	-	-5%		-	-	-	-	-	-
Large Low Voltage Demand S	DLS	No	No		-	-5%	-	-5%	-5%	-	-	-	-	-	
Large Low Voltage Demand Docklands	DLDK	Yes	No		-	-5%	-	-5%		-	-	-	-	-	
Large Low Voltage Demand CXX	DLCXX	Yes	No		-	-5%	-	-5%	-5%	-	-	-	-	-	-
Large Low Voltage Demand EN.R	DLR	Yes	No		-	-5%	-	-5%		-	-	-	-	-	-
Large Low Voltage Demand EN.NR	DLNR	Yes	No		-	-5%	-	-5%	-5%	-	-	-	-	-	
Large Low Voltage Demand EN.R CXX	DLCXXR	Yes	No		-	-5%	-	-5%	-5%	-	-	-	-	-	
Large Low Voltage Demand EN.NRCXX	DLCXXNR	Yes	No		-	-5%	-	-5%	-5%	-	-	-	-	-	
Large low Voltage	LLV	No	Yes		-	-	-	-	-	-	-	-	-	-	-
High Voltage Demand	DH	Yes	No		-	-5%		-5%		-	-	-	-	-	-
High Voltage Demand A	DHA	No	No		-	-5%		-5%		-	-	-	-	-	-
High Voltage Demand C	DHC	No	No		-	-5%	-	-5%		-	-	-	-	-	-
High Voltage Demand D1	DHD1	No	No		-	-5%	-	-5%	-5%	-	-	-	-	-	-
High Voltage Demand D2	DHD2	No	No		-	-5%	-	-5%	-5%	-	-	-	-	-	-
High Voltage Demand Docklands	DHDK	Yes	No		-	-5%	-	-5%	-5%	-	-	-	-	-	-
High Voltage Demand D3	DHD3	No	No		-	-5%	-	-5%	-5%	-	-	-	-	-	-
High Voltage	HV	No	Yes		-	-	-	-	-	-	-	-	-	-	-
High Voltage Docklands	HVD	No	Yes		-	-	-	-	-	-	-	-	-	-	-
Subtransmission Demand A	DSA	No	No		-	-5%	-	-5%	-5%	-	-	-	-	-	
Subtransmission Demand G	DSG	Yes	No		-	-5%	-	-5%	-5%	-	-	-	-	-	
Subtransmission Demand S	DSS	No	No		-	-5%	-	-5%	-5%	-	-	-	-	-	-
Subtransmission	ST	No	Yes		-	-	-	-	-	-	-	-	-	-	-

Source: Powercor

A.2 Tariff eligibility

A.2.1 Tariffs Available to New and Existing Customers in 2016

All times are in Eastern Standard Times unless otherwise specified.

 Table A.6
 Tariffs available to new and existing customers in 2016

Tariff code	Tariff description	Supply voltage (V) ⁴	Supply capacity (kW) ⁵	Peak periods	Shoulder periods	Off peak periods	Eligible customers
Embedded gen	eration						
GENR13	Embedded generation	N/A	N/A	7 days, 24 hrs	N/A	N/A	 Must have an interval meter May be required for Feed-In tariffs (FiT), refer to retailer for details
Residential cust	omers	-		-			
D1	Residential single rate	<1,000	<120	7 days, 24 hrs	N/A	N/A	 This is the default tariff for greenfield new connections not located in the Docklands where the retailer does not specify an alternative open tariff
P1DK	Residential single rate - Docklands	<1,000	<120	7 days, 24 hours	N/A	N/A	 1-phase residential customers connected in the Docklands area This is the default tariff for greenfield new connections in the Docklands area where the retailer does not specify an alternative open tariff
P13R	Flexible pricing - residential	<1,000	<120	Mon-Fri 1500- 2100	Mon-Fri 0700- 1500 Mon-Fri 2100- 2200 Sat-Sun 0700- 2200	Mon-Sun 2200-0700	 Residential customers not connected in Docklands area. Requires an active market interval read meter Times are in local time.

⁴ The supply voltage is the first minimum criteria a customer must satisfy to be eligible for each tariff. Where a customer requests to transfer from a capacity based tariff to an energy based tariff and the customer is capable of a greater supply capacity than the energy based tariff allows for, then a supply capacity control device is to be installed by the customer before the tariff reassignment can occur.

⁵ Connection capacity is the determining factor in tariff selection not actual capacity

Tariff code	Tariff description	Supply voltage (V) ⁴	Supply capacity (kW) ⁵	Peak periods	Shoulder periods	Off peak periods	Eligible customers
P13RDK	Flexible pricing – residential - Docklands	<1,000	<120	Mon-Fri 1500- 2100	Mon-Fri 0700- 1500 Mon-Fri 2100- 2200 Sat-Sun 0700- 2200	Mon-Sun 2200-0700	 Residential customers connected in the Docklands area Requires an active market interval read meter Times are in local time
D3HW	Hot Water Interval	<1,000	<120	N/A	N/A	7 days	 Available from 1 July 2016 1-phase residential customers with supply on D3 (closed tariff) with dedicated circuit connected to a controlled load 1-phase electric hot water service with a total load of <30Amps. Switching Times: Any 7-day switching configuration (at Powercor's discretion) providing a total of up to 8 hours supply daily between 2100-0700 only.
D2DKOP	Docklands Two Rate 5d – controlled load	<1,000	<120	N/A	N/A	7 Days, 24 hours	 Available from 1 July 2016 Where GP&L is connected to D2DK (closed tariff) Applicable to hot water only Where metering permits Existing customers connected in the Docklands area 1-phase electric hot water service with a total load of <30Amps. Switching Times: Typically switching times will occur between 11pm and 7am. These times may vary depending on localised demand management activities.

Tariff code	Tariff description	Supply voltage (V) ⁴	Supply capacity (kW) ⁵	Peak periods	Shoulder periods	Off peak periods	Eligible customers
D2OP	Residential Two Rate 5d – controlled load	<1,000	<120	N/A	N/A	7 Days, 24 hours	 Available from 1 July 2016 Where GP&L is currently connected to D2 (closed tariff) Applicable to hot water only Where metering permits 1-phase electric hot water service with a total load of <30Amps. Switching Times: Typically switching times will occur between 11pm and 7am. These times may vary depending on localised demand management activities.
DD1	Dedicated Circuit	<1,000	<120	N/A	N/A	7 days	 Residential customers with dedicated circuit connected to a controlled load Available from 1 July 2016 1-phase electric hot water service with a total load of <30Amps. Switching Times: Typically switching times will occur between 11pm and 7am. These times may vary depending on localised demand management activities. Slab heating Typically switching times will vary depending on localised demand management activities. 11pm and 7am. An afternoon boost between 1pm and 4pm may occur during winter.

Tariff code	Tariff description	Supply voltage (V) ⁴	Supply capacity (kW) ⁵	Peak periods	Shoulder periods	Off peak periods	Eligible customers
Non-residential	customers						
ND1	Non-residential single rate	<1,000	<120	7 days, 24 hrs	N/A	N/A	 Non-residential customers or Builder's temporary supplies No controlled load
DD1	Dedicated Circuit	<1,000	<120	N/A	N/A	7 days	 Non-residential customers with dedicated circuit connected to a controlled load 1-phase electric hot water service with a total load of <30Amps. Available from 1 July 2016 Switching Times: Typically switching times will occur between 11pm and 7am. These times may vary depending on localised demand management activities. Slab heating Typically switching times will vary depending on localised demand management activities. 12am and 7am. An afternoon boost between 1pm and 4pm will occur during winter.
PL2	Unmetered Supplies / Public Lighting	<1,000	N/A	Mon-Fri 0700- 2300	N/A	Mon- Thurs 2300-0700 Fri 2300 - Mon 0700	 Customers with an approved unmetered load Public Lighting to a public lighting customer Note: New customer connections are required to install a load-limiting device
Large low voltag	e						
DL	Large Low Voltage Demand	<1,000	≥250	Mon-Fri 0700- 2300	N/A	Mon- Thurs 2300-0700 Fri 2300 - Mon 0700	Closed on 30 June 2016

Tariff code	Tariff description	Supply voltage (V) ⁴	Supply capacity (kW) ⁵	Peak periods	Shoulder periods	Off peak periods	Eligible customers
DL.DK	Large Low Voltage Demand Docklands	<1,000	≥120 <250	Mon-Fri 0700- 2300	N/A	Mon- Thurs 2300-0700 Fri 2300 - Mon 0700	 Connected in Docklands area Closed on 30 June 2016
DL.CXX	Large Low Voltage Demand CXX	<1,000	≥120 <250	Mon-Fri 0700- 2300	N/A	Mon- Thurs 2300-0700 Fri 2300 - Mon 0700	Closed on 30 June 2016
DL.CXXR	Large Low Voltage Demand Embedded Network Residential	<1,000	≥120 <250	Mon-Sun 0700- 2300	N/A	Mon-Sun 2300-0700	 Embedded network customers Connection points within the Embedded Network will be predominantly residential Closed on 30 June 2016
DL.CXXNR	Large Low Voltage Demand Embedded Network Non-Residential	<1,000	≥120 <250	Mon-Fri 0700- 2300	N/A	Mon- Thurs 2300-0700 Fri 2300 - Mon 0700	 Embedded network customers Connection points within the Embedded Network will be predominantly non-residential Closed on 30 June 2016
DL.R	Large Low Voltage Demand Embedded Network Residential	<1,000	≥250	Mon-Sun 0700- 2300	N/A	Mon-Sun 2300-0700	 Connection points within the Embedded Network will be predominantly residential Closed on 30 June 2016
DL.NR	Large Low Voltage Demand Embedded Network Non-Residential	<1,000	≥250	Mon-Fri 0700- 2300	N/A	Mon- Thurs 2300-0700 Fri 2300 - Mon 0700	 Connection points within the Embedded Network will be predominantly non-residential Closed on 30 June 2016

Tariff code	Tariff description	Supply voltage (V) ⁴	Supply capacity (kW) ⁵	Peak periods	Shoulder periods	Off peak periods	Eligible customers
LLV	Large low voltage (kVA demand tariff)	<1,000	≥120	Mon-Fri 0700 - 2300	N/A	All other times	 Open from 1 July 2016 Billed demand is the maximum kVA over a 12 month rolling period Interval meter capable of recording E, Q, B, K data stream
High voltage	I						
DH	High Voltage Demand	≥1,000 and ≤22,000	≥1,000	Mon-Fri 0700- 2300	N/A	Mon- Thurs 2300-0700 Fri 2300 - Mon 0700	 High voltage customers Closed on 30 June 2016
DH.DK	High Voltage Demand Docklands	≥1,000 and <66,000	≥1,000	Mon-Fri 0700- 2300	N/A	Mon- Thurs 2300-0700 Fri 2300 - Mon 0700	 High voltage customers connected to the Docklands Area Closed on 30 June 2016
ΗV	High voltage (kVA demand tariff)	≥1,000 and <66,000	NA	Mon-Fri 0700 - 2300	N/A	All other times	 Open from 1 July 2016 Billed demand is the maximum kVA over a 12 month rolling period Interval meter capable of recording E, Q, B, K data stream
HVD	High Voltage Dockland ((kVA demand tariff)	≥1,000 and <66,000	NA	Mon-Fri 0700 - 2300	N/A	All other times	 Open from 1 July 2016 High voltage customers connected to the Docklands Area Billed demand is the maximum kVA over a 12 month rolling period Interval meter capable of recording E, Q, B, K data stream

Tariff code	Tariff description	Supply voltage (V) ⁴	Supply capacity (kW) ⁵	Peak periods	Shoulder periods	Off peak periods	Eligible customers
Sub-transmissior	1						
DS.G	Sub-transmission Demand G	≥66,000	≥10,000	Mon-Fri 0700- 2300	N/A	Mon- Thurs 2300-0700 Fri 2300 - Mon 0700	 Sub-transmission voltage customer Closed on 30 June 2016
ST	Sub-transmission (kVA demand tariff)	≥66,000	NA	Mon-Fri 0700 - 2300	N/A	All other times	 Open from 1 July 2016 Sub-transmission voltage customers Billed demand is the maximum kVA over a 12 month rolling period Interval meter capable of recording E, Q, B, K data stream

Source: Powercor

A.2.2 Tariffs only available to existing customers already assigned this tariff at 1 January 2016 (closed to new customers)

Tariff code	Tariff description	Supply voltage (V) ⁶	Min bill demand (kW) ⁷	Peak periods	Shoulder periods	Off peak periods	Eligible customers	Allowed controlled loads
Embedd	led generation							
PFIT	Premium Feed-in tariff	N/A	N/A	7 days, 24 hrs	N/A	N/A	 Must have a compliant meter Produces electricity from a qualifying photo voltaic generation unit Has a name-plate generation capacity <= 5kW Is not a part of an embedded network Customers taking up this tariff will have their GP&L load remain on its existing tariff unless otherwise advised by the retailer to move to an existing open tariff. If the customer has a controlled load hot water or slab heating then the customer will be automatically transferred to a ToU tariff Must meet other legislative eligibility criteria⁸ 	New or changed: None Existing: Must forfeit controlled load and climate saver
TFIT	Solar Feed-in tariff	N/A	N/A	7 days, 24 hrs	N/A	N/A	 Must have a compliant meter Produces electricity from a qualifying photo voltaic generation unit Has a name-plate generation capacity <= 5kW Is not a part of an embedded network Must forfeit controlled load and climate saver Must meet other legislative eligibility criteria⁹ 	

 Table A.7
 Tariffs only available to existing customers already assigned this tariff at 1 January 2016

⁶ The supply voltage is the first minimum criteria a customer must satisfy to be eligible for each tariff. Where a customer requests to transfer from a capacity based tariff to an energy based tariff and the customer is capable of a greater supply capacity than the energy based tariff allows for, then a supply capacity control device is to be installed by the customer before the tariff reassignment can occur.

⁷ Connection capacity is the determining factor in tariff selection not actual capacity

⁸ Eligibility criteria as specified in the "Electricity Industry Amendment (Premium Solar Feed-in Tariff) Act 2009"

⁹ Eligibility criteria as specified in the "National Electricity (Victoria) Act 2005"

Tariff code	Tariff description	Supply voltage (V) ⁶	Min bill demand (kW) ⁷	Peak periods	Shoulder periods	Off peak periods	Eligible customers	Allowed controlled loads			
GENR	Embedded generation (non PFiT or TFiT)	N/A	N/A	7 days, 24 hrs	N/A	N/A	 Must have a compliant meter. May be requred for Feed-In tariffs, refer to your retailer for details 				
Resident	Residential customers										
D2	Residential Two Rate 5d	<1,000	<120	Mon-Fri 0700- 2300	N/A	Mon-Thurs 2300-0700 Fri 2300 - Mon 0700	 Residential customers who requested a 2-rate tariff Existing customers only 	 Existing customers: 1-phase electric hot water service with a total load of <30Amps. Slab heating and Heat banks Changed customers: None 			

Tariff code	Tariff description	Supply voltage (V) ⁶	Min bill demand (kW) ⁷	Peak periods	Shoulder periods	Off peak periods	Eligible customers	Allowed controlled loads
P13RCS	Climate Saver	<1,000	<120	7 days, 24 hrs	N/A	N/A	 This tariff is "stapled" to the flexible pricing parent tariff P13R, the conditions applicable to P13R also apply to this tariff Must be on an existing Climate Saver tariff Existing residential customers only (non-docklands) Requires an active market interval read meter Residential customers with dedicated circuit connected to a reverse-cycle air-conditioning load Notes: Dedicated circuit must include a primary reverse-cycle air-conditioner (RCAC) load with the following specification: must be split system and have a minimum output capacity of 4.0kW on the heating cycle must have a minimum 3 star rating according to the Australian Energy labelling program OR Ducted system or inverter technology system, regardless of star rating or whether they are a spilt system Provided primary RCAC meets requirements, any additional hard-wired RCAC or hard-wired electric heater may be connected to the dedicated circuit 	
D2DK	Docklands Two Rate 5d	<1,000	<120	Mon-Fri 0700- 2300	N/A	Mon-Thurs 2300-0700 Fri 2300 - Mon 0700	Existing Residential customers connected in the Docklands area.	N/A
D3	Residential	<1,000	<120	Mon-Fri 0700- 2300	N/A	Mon-Thurs 2300-0700 Fri 2300 - Mon 0700	 Existing Residential customers not in Docklands area 	N/A

Tariff code	Tariff description	Supply voltage (V) ⁶	Min bill demand (kW) ⁷	Peak periods	Shoulder periods	Off peak periods	Eligible customers	Allowed controlled loads
D1CS	ClimateSaver	<1,000	<120	01 Nov – 31 Mar	N/A	01 Apr – 31 Oct	 Existing customers only (non-docklands) Residential customers with dedicated circuit connected to a reverse-cycle air-conditioning load Notes: Dedicated circuit must include a primary reverse-cycle air-conditioner (RCAC) load with the following specification: must be split system and have a minimum output capacity of 4.0kW on the heating cycle must have a minimum 3 star rating according to the Australian Energy labelling program OR Ducted system or inverter technology system, regardless of star rating or whether they are a spilt system Provided primary RCAC meets requirements, any additional hard-wired RCAC or hard-wired electric heater may be connected to the dedicated circuit 	N/A
D2DK	Docklands Two Rate 5d	<1,000	<120	Mon-Fri 0700- 2300	N/A	Mon-Thurs 2300-0700 Fri 2300 - Mon 0700	 1-phase customers connected in the Docklands area. 	N/A


Tariff code	Tariff description	Supply voltage (V) ⁶	Min bill demand (kW) ⁷	Peak periods	Shoulder periods	Off peak periods	Eligible customers	Allowed controlled loads
D3CS	Climate Saver Interval	<1,000	<120	01 Nov – 31 Mar	N/A	01 Apr – 31 Oct	 Existing customers only (non-docklands) Residential customers with GP&L supply on D3 tariff with dedicated circuit connected to a reverse-cycle air-conditioning load Notes: Dedicated circuit must include a primary reverse-cycle air-conditioner (RCAC) load with the following specification: must be split system and have a minimum output capacity of 4.0kW on the heating cycle must have a minimum 3 star rating according to the Australian Energy labelling program OR Ducted system or inverter technology system, regardless of star rating or whether they are a spilt system Provided primary RCAC meets requirements, any additional hard-wired RCAC or hard-wired electric heater may be connected to the dedicated circuit 	N/A
Non res	idential							
ND2	Non-Residential Two Rate 5d	<1,000	<120	Mon-Fri 0700- 2300	N/A	Mon-Thurs 2300-0700 Fri 2300 - Mon 0700	Existing customers only	Existing customers: 1-phase electric hot water service with a total load of <30Amps. Changed customers: None
ND3	Non-Residential Two Rate 7d	<1,000	<120	Mon-Sun 0700- 2300	N/A	Mon-Sun 2300-0700	Existing customers onlyNon-residential customers	None
ND5	Non-Residential	<1,000	<120	Mon-Fri 0700- 2300	N/A	Mon-Thurs 2300-0700 Fri 2300 - Mon 0700	 Non-residential customers not connected in Docklands area Builder's temporary supply 	N/A

Tariff code	Tariff description	Supply voltage (V) ⁶	Min bill demand (kW) ⁷	Peak periods	Shoulder periods	Off peak periods	Eligible customers	Allowed controlled loads
P14G	Non-residential	<1,000	<120	Mon-Fri 0700- 1900	Sat-Sun 0700-1900	Mon-Sun 1900-0700	 Non-residential customers Requires an AMI meter Times are in local time 	
Large lo	w voltage				·	·	·	
DL.A	Large Low Voltage Demand A	<1,000	≥250	Mon-Fri 0700- 2300		Mon-Thurs 2300-0700 Fri 2300 - Mon 0700	 Large Customers connected to nominated feeders Closed from 30 June 2016 	None
DL.C	Large Low Voltage Demand C	<1,000	≥250	Mon-Fri 0700- 2300		Mon-Thurs 2300-0700 Fri 2300 - Mon 0700	 Large Customers connected to nominated feeders Closed from 30 June 2016 	None
DL.S	Large Low Voltage Demand S	<1,000	≥120	Mon-Fri 0700- 2300		Mon-Thurs 2300-0700 Fri 2300 - Mon 0700	 Large customers who were on retail tariff 'L', or 'V' as at 1st April 1998 Closed from 30 June 2016 	None
High vo	tage		1		1	1		1
DH.A	High Voltage Demand A	≥1,000 and <66,000	≥1,000	Mon-Fri 0700- 2300		Mon-Thurs 2300-0700 Fri 2300 - Mon 0700	 High voltage customers connected to nominated feeders Closed from 30 June 2016 	None
DH.C	High Voltage Demand C	≥1,000 and <66,000	≥1,000	Mon-Fri 0700- 2300		Mon-Thurs 2300-0700 Fri 2300 - Mon 0700	 High voltage customers connected to nominated feeders Closed from 30 June 2016 	None

Tariff code	Tariff description	Supply voltage (V) ⁶	Min bill demand (kW) ⁷	Peak periods	Shoulder periods	Off peak periods	Eligible customers	Allowed controlled loads
DH.D1	High Voltage Demand D1	≥1,000 and <66,000	≥20,000	Mon-Fri 0700- 2300		Mon-Thurs 2300-0700 Fri 2300 - Mon 0700	 High voltage customers with dual parallel dedicated 22kV jumbo feeders connected to Brooklyn zone substation (BLT) Closed from 30 June 2016 	None
DH.D2	High Voltage Demand D2	≥1,000 and <66,000	≥8,000	Mon-Fri 0700- 2300		Mon-Thurs 2300-0700 Fri 2300 - Mon 0700	 High voltage customers with a high load factor (>80%) connected to 11kV high voltage feeders with interruptible supply from Laverton North (LVN) zone substation Closed from 30 June 2016 	None
DH.D3	High Voltage Demand D3	≥1,000 and <66,000	≥10,000	Mon-Fri 0700- 2300		Mon-Thurs 2300-0700 Fri 2300 - Mon 0700	 High voltage customers with a dedicated feeder of length less than 50m. Closed from 30 June 2016 	None
DH.D4	High Voltage Demand D4	≥1,000 and <66,000	≥10,000	Mon-Fri 0700- 2300		Mon-Thurs 2300-0700 Fri 2300 - Mon 0700	 High voltage customers with 2 shared overhead feeders of less than 1km from the Powercor Supply point Closed from 30 June 2016 	None
Sub-trai	nsmission		-					•
DS.A	Sub-transmission Demand A	≥66,000	≥10,000	Mon-Fri 0700- 2300		Mon-Thurs 2300-0700 Fri 2300 - Mon 0700	 Sub-transmission voltage customers supplied by a Altona terminal station - Brooklyn terminal station 66kV loop Closed from 30 June 2016 	None
DS.S	Sub-transmission Demand S	≥66,000	≥10,000	Mon-Fri 0700- 2300		Mon-Thurs 2300-0700 Fri 2300 - Mon 0700	 Sub-transmission voltage customer directly supplied from both Altona terminal station and Brooklyn terminal station Closed from 30 June 2016 	None

Source: Powercor

Alternative control services tariffs



B Alternative control service tariffs

Alternative control services are a set of activities provided by us that fall under a particular focus of regulation due to their monopoly or semi-monopoly nature.

Alternative control services are:

- ancillary network services;
- public lighting operating and maintenance services; and
- metering services.

We endeavour to perform all alternative control services within normal business hours however, if a circumstance arises where after hours activities are required, this work can only be undertaken where resources are available. The charge applicable will be based on the resource utilised. After hours work includes weekends and public holidays.

All prices are exclusive of GST.

Table B.1 Overview of hours

Hours of Operation	Details	
Business hours	8am-5pm Monday to Friday (excluding public holidays) ¹⁰	
After hours	All other times and only where resources are available ¹¹	

Source: Powercor

The following sections list and describe the various charges classified as fee based and quoted alternative control services which apply throughout the electricity distribution area served by us.

B.1 Ancillary network services

Ancillary network services are non-routine types of services which are provided to individual customers on an 'as needs' basis. Ancillary network services are divided into two subclasses:

- fee based; and
- quoted services.

B.1.1 Fee based network ancillary services

Fee based services are relatively fixed in nature and charges are levied on a per activity basis.

Routine connections – customers below 100 amps

These charges apply when a customer with a supply point with fuse less than 100 amps moves into a new premise requesting supply or requests a temporary supply. Different charges apply depending on whether we are responsible for the meter or not, whether the meter is single or multi-phase and whether the service is provided during or after business hours. Additional charges may apply where augmentation is required to meet the customer's supply requirements.

Charges apply where a request is made for a new supply connection at a specified address (including unmetered supply sites), except where the supply is for security lighting¹² (also known as watchman lighting). This charge

¹⁰ Times for De-energisation of existing connections and Re-energisation differ from these times

¹¹ Times for De-energisation of existing connections and Re-energisation differ from these times

¹² Watchman lighting is a contestable service.

also applies where a builder wishes to provide permanent or temporary supply to new properties under construction.

For new premises an additional charge will apply for the checking of the installation for compliance to Service and Installations Rules and other related Connection Standards. Further, it does not include inspection of prescribed works for the purpose of issuing of a Certificate of Electrical Safety (**CES**); this should be organised by a Registered Electrical Contractor (**REC**). Separate charges will apply for additional truck or field officer visits to complete connection works.

In some circumstances traffic management will be required to comply with the Roads Management Act to provide the requested services. We can assist in arranging for traffic control and a pass through fee shall apply.

On occasions when a 'builders temporary supply' is installed and subsequently replaced with a permanent supply each new-connection is considered a distinct site visit and separate new-connection charges are applied, the first to the builder for establishing a new-connection for which the builder uses supply for construction purposes and a second new-connection charge to the customer for connecting the supply. This charge includes the removal/ disconnection of the overhead service / underground cable and meter supplying the temporary supply pole where applicable.

An additional attendance charge in the form of a wasted truck visit charge is applied in those situations where we have been to the site and returned to complete works that have been delayed due to the fault of the responsible party or their representative. Where an application for supply is made and the site is found to be defective, the wasted truck visit charge will be applied.

Supply capacity control is required when the determined maximum demand of any separately metered portion of an electrical installation is between 80-100 amperes. If the maximum demand of any separately metered portion of the electrical installation exceeds 100 amperes per active conductor, then CT metering will be required.

Customers moving from direct connect metering to CT metering due to an increase in load on site will attract a quoted service for the removal of the direct connect meter and service for a new CT site connection. This is in addition to the augmentation project costs to upgrade the supply assets in the street to supply the additional load.

De-energisation of existing connections

A disconnection (includes disconnections for non-payment (**DNP**)) charge applies when a request for fuses less than 100 amps by a field visit. The service requires that all supply assets remain at the customer's installation.

If at the time of disconnection it is discovered that the installation has been damaged or is defective and will be unsafe to energise if a future reconnection occurs, other charges may be applicable once the defect is repaired. These charges will be based on the nature of the works required.

In a normal instance a de-energisation is performed by a special reader. However, there are scenarios where a Service Truck Visit may be required in its place and accordingly a service truck visit charge will be applied.

Some examples where a truck or other resource may be required include:

- special reader resource is not available after hours and an alternative time is not acceptable to the customer;
- no access to distribution equipment metering and main fuse, including a veranda restricting access to the main fuse;
- no isolation point, necessitating disconnection at the pole;
- multiple NMI's fused at a common isolation point;

- current transformer (CT) metered site;
- isolation point in restricted area substation; or
- safety disconnection for non-prescribed electrical works.

Where the request for disconnection is received by us before 3pm, the disconnection will occur within 2 business days or the earliest permissible day thereafter.

Re-energisation

A re-energisation charge when a request is received to re-energise a supply point for fuses less than 100 amps by a field visit.

Three options for re-energisation are available:

- reconnections (same day) business hours only;
- reconnections (incl. customer transfer) business hours; and
- reconnections (incl. customer transfer) after hours.

If the reconnection is required on the same day and we receive the request before 3pm, the 'reconnections (same day) business hours' charge will be applied and the reconnection will occur that day.

If the reconnection is required on the same day as requested and received by us between 3pm and 9pm the 'reconnections (incl. customer transfer) after hours' charge is applied.

If the reconnection is required for the next business day and we receive the request before 3pm on the previous business day the 'reconnections (incl. customer transfer) business hours' charge is applied.

In the instance that a customer does not provide reasonable access or where equipment is not in a reasonable state, the customer will be charged for the requested service however, supply will not be re-energised. Before the service can be provided, the customer may need to undertake rectification works. When the issue(s) have been resolved another request will need to be raised and a new charge will apply.

In a normal instance a re-energisation is performed by a special reader. However, there are scenarios where a service truck visit may be required in its place and accordingly a service truck visit charge will be applied.

Some examples where a truck or other resource may be required include:

- special reader resource is not available after hours and an alternative time is not acceptable to the customer;
- no access to distribution equipment metering and main fuse, including a veranda restricting access to the main fuse;
- no isolation point, necessitating disconnection at the pole;
- multiple NMI's fused at a common isolation point;
- CT metered site;
- isolation point in restricted area substation; or
- safety reconnection for non-prescribed electrical works.

The charge will not be applied when:

- the customer changes retailer on a scheduled read; or
- the customer changes name; and

• a field visit is not necessary.

Metering services

The charges for each service apply where uninhibited site access is granted. If access to the site is restricted then a service truck may be required therefore attracting a service truck fee.

Meter investigation

A meter investigation charge applies when a request is received to investigate the metering at a given supply point. A need to investigate can arise in a number of situations, such as:

- interval data analysis;
- meter malfunction;
- wiring transposition investigation;
- contestable metering investigation; and
- meter tampering or bypass.

Meter testing

A meter testing charge applies when a request is made to test the accuracy of a meter at a given supply point. Different charges apply depending on the type of meter being tested, if it is the first or subsequent meters and whether the meter is single or multi-phase and whether the service is provided during or after business hours.

Refer to the Meter investigation charge for metering issues other than accuracy testing.

Special meter reading

The special meter reading charge applies when a request for a special meter read is to be performed by a field visit outside the scheduled meter reading cycle. Where customers have multiple metering installations, such as farms and units, a separate charge applies to each meter on the property. This charge is only available during business hours.

Wasted attendance – not distributor fault

The wasted attendance charge will apply where we receive a request for a service truck and:

- the crew arrives to find the site is not ready for the scheduled work within 15 minutes of arriving;
- the truck attendance is no longer required once on site;
- 24 hours notice is not provided for a cancellation;
- the site is locked with a non industry lock;
- asbestos removal or warning on site;
- scaffolding obstructing meter position;
- non adherence to VESI Service and Installation Rules; or
- other issues associated with safety assessment of the site.

Once the site is ready for the service truck visit, another appointment needs to be booked and the normal service truck visit charge applies.

Business hours and after hours charges apply where appropriate.

Service truck visit

Service truck visit charges apply when a service crew is requested for up to an hour in a number of circumstances including:

- disconnection of complex site (refer De-energisation of existing connections);
- reconnection of complex site (refer Re-energisation);
- metering additions or alternations; and
- shutdowns.

Larger scale works will be charged through a quoted service 'after hours truck by appointment' charge (refer to After hours truck by appointment). Where the job unexpectedly exceeds 1 hour, additional half hourly intervals will be charged up to two hours.

A service truck visit charge is not applicable to an appointment made to upgrade a basic meter site to a CT meter site. In this situation a quoted service charge will apply.

Customers are not charged when a service truck is sent to attend emergency and fault calls, unless the customer is clearly at fault, for example, not checking that main switch or safety switch is on.

In the instance where a service truck visit is requested and the truck arrives to find the site is not ready for work to be carried out then a wasted attendance charge will apply (refer to Wasted attendance – not distributor fault).

Remote reconfiguration

The remote reconfiguration charge applies when a request is received to reconfigure a smart meter and has the related infrastructure in place.

Remote de-energisation

The remote de-energisation charge applies when a request is received to de-energise a customer that has smart metering and related infrastructure in place when is then used to disconnect the customer from our network.

Remote re-energisation

The remote re-energisation charge applies when a request is received to re-energise a customer that has smart metering and related infrastructure in place when is then used to reconnect the customer to our network.

Manual meter reading

The manual meter reading charge applies to customers who have elected not to have their manually read meter replaced with a remotely read smart meter.

Access to meter data

The access to meter data charge applies when a request is received from a customer more than four times in any given 12 month period; or in a different manner or form than specified in the Australian Energy Market Operator metering data provision procedures; or by a customer authorised representative as part of a request for information about more than one customer.

B.1.2 Quoted services

Quoted services are charges levied on a time and materials basis where the services are highly variable. The following is considered to be quoted services:

- routine connections customers above 100 amps;
- supply abolishment (>100 amps);

- rearrangement of network assets at customer request, excluding alteration and relocation of existing public lighting assets;
- audit design and construction;
- specification and design enquiry;
- elective underground where above ground service currently exists;
- damage to overhead service cables caused by high load vehicles;
- high load escorts lifting overhead lines;
- covering of low voltage mains for safety reasons;
- after hours truck by appointment and;
- reserve feeder maintenance.

Labour rates on which quotes are based on include:

- skilled electrical worker (BH & AH) and;
- support staff.

All quoted services are based on the greater of actual hours worked or minimum chargeable hours, multiplied by the approved labour rates plus materials used.

Routine connections – customer above 100 amps

A routine connections quoted service charge is applied when customers above 100 amps request a routine connection, additional charges may apply where augmentation is required to meet the customer's supply requirements > than 40 amperes per phase.

Customers moving from direct connect metering to CT metering due to an increase in load on site will attract a quoted service for the removal of the direct connect meter and service for a new CT site connection. This is in addition to the augmentation project costs to upgrade the supply assets in the street to supply the additional load.

Charges apply where a request is made for a new supply connection at a specified address (including unmetered supply sites), except where the supply is for security lighting (also known as watchman lighting). This charge also applies where a builder wishes to provide permanent or temporary supply to new properties under construction.

For new premises an additional charge will apply for the checking of the installation for compliance to Service and Installations Rules and other related Connection Standards. Further, it does not include inspection of prescribed works for the purpose of issuing of a Certificate of Electrical Safety (CES); this should be organised by a Registered Electrical Contractor (REC). Separate charges will apply for additional truck or field officer visits to complete connection works.

In some circumstances traffic management will be required to comply with the Roads Management Act to provide the requested services. We can assist in arranging for traffic control and a pass through fee shall apply.

On occasions when a 'builders temporary supply' is installed and subsequently replaced with a permanent supply each new-connection is considered a distinct site visit and separate new-connection charges are applied, the first to the builder for establishing a new-connection for which the builder uses supply for construction purposes and a second new-connection charge to the customer for connecting the supply. This charge includes the removal/ disconnection of the overhead service / underground cable and meter supplying the temporary supply pole where applicable.

An additional attendance charge in the form of a wasted truck visit charge is applied in those situations where we have been to the site and returned to complete works that have been delayed due to the fault of the responsible party or their representative. Where an application for supply is made and the site is found to be defective, the wasted truck visit charge will be applied.

Where the determined maximum demand of any separately metered portion of an electrical installation exceeds 90 amperes per active conductor, then CT metering will be required.

Customers moving from direct connect metering to CT metering due to an increase in load on site will attract a quoted service for the removal of the direct connect meter and service for a new CT site connection. This is in addition to the augmentation project costs to upgrade the supply assets in the street to supply the additional load.

Supply abolishments (>100 amps)

The supply abolishment quoted service charge is applied when customers above 100 amps request a permanent removal of our supply assets. A separate charge applies per site.

Rearrangement of network assets at customer request, excluding alteration and relocation of existing public lighting assets

This charge is applied when a customer requests capital work for which the prime purpose is to satisfy a customer requirement other than new or increased supply, other than where Guideline 14 is applied.

Examples include:

- Vic Roads and Council requested asset relocations to allow for new road works; and
- customer removal or relocation of service wire to allow work on private installation.

Audit design and construction

This charge may be applied when either a third party requests or we deem it necessary to review, approve or accept work undertaken by a third party.

The charge may be applied in situations including, but not limited to:

- customer provided buildings, conduits or ducts used to house our electrical assets;
- customer provided connection facilities including switchboards used in the connection of an electricity supply to their installation;
- any electrical distribution work completed by a Powercor approved contractor that has been engaged by a customer under Option 2 provisions;
- provision of system plans and system planning scopes, for Option 2 designers; and
- reviewing and/or approving plans submitted by Option 2 designers.

The charge may also be applied if we are requested to assess a contractor seeking VEDN or Option 2 contractor accreditation.

Specification and design enquiry

This charge may be applied where we determine an element of detailed design is required to fairly assess the costs so that an offer for connection services can be issued to the customer.

• the charge is considered appropriate if uncertainty exists with respect to matters including, but not limited to:

- the route of the network extension required to reach the customer's property;
- the location of other utility assets;
- environmental considerations including tree clearing; and
- obtaining necessary permits from State and local government bodies.

The charge may also be applied where a customer requests us to provide information to assist them to undertake feasibility studies or to provide budget estimates.

Elective underground where above ground service currently exists

This charge applies when a customer with an existing overhead service requests an underground service, other than where Electricity Industry Guideline 14 is applied.

Damage to overhead service cables caused by high load vehicles

This charge is applies to an identifiable third party when overhead service cables require repairing because they have been damaged by high load vehicles pulling down cables.

High load escorts – lifting overhead lines

This charge applies when a third party requires safe clearance of overhead lines to allow high load vehicles to pass along roads.

Covering of low voltage mains for safety reasons

This charge applies when customers request coverage of power lines for safety reasons. The charge applied will depend on the time taken to perform the service. Differing charges can arise as a result of the type of line being covered; street mains (two wires or all wire) or service cables.

After hours truck by appointment

This charge is applied to larger scale works requiring an after-hours service truck appointment. Examples of types of works include:

- disconnection of complex site (refer section to De-energisation of existing connections);
- reconnection of complex site (refer section to Re-energisation);
- metering additions or alternations; and
- shutdowns (includes preparation works).

Reserve feeder maintenance

The reserve feeder maintenance charge applies when a customer requests continuity of electricity supply should the feeder providing normal supply to their connection experience interruption.

The reserve feeder capacity is made available from an alternative feeder that has the available capacity to facilitate the requirements that the customer has nominated. The feeder facilitating reserve capacity may emanate from another zone substation or an alternative bus from the same zone substation facilitating electricity supply to the substation on the customer site.

The fee covers the operation and maintenance of the service, it does not include the capital required to implement or replace the service as this is covered in the connection agreement.

The reserve feeder service will not be available to new customers.

B.2 Public lighting services

Charges apply for public lighting services provided to public lighting customers in accordance with the Victorian Public Lighting Code. The following services are included:

- operation of public lighting assets; including handling enquiries and complaints about public lighting and dispatching crews to repair public lighting assets; and
- maintenance, repair and replacement of public lighting assets.

Where a public lighting customer requests the replacement of a light with another light of a different type, then the activities required to fulfil this request fall outside of general OM&R activities. In this circumstance, the following charges (rebates) are applied:

- replacement luminaire WDV recovery (charge);
- replacement luminaire avoided costs (rebate); and
- installation costs of new light (refer to section on negotiated services).

B.3 Metering services

We are responsible for metering services associated with types 5, 6 and 7 meters which are installed in residential and small commercial premises consuming up to 160 megawatt hours (**MWh**) per annum. The services provided in relation to these meters include:

- meter provision includes purchasing meters and installing these meters at the customer's premise;
- meter maintenance includes inspecting, testing, maintaining and repairing meters;
- meter replacement replacement of a meter and associated equipment, at a site with existing metering infrastructure, with a modern equivalent where the meter has reached the end of its economic life;
- meter reading and data services includes collection, processing, storage and delivery of metering data to
 other participants for billing and market settlement purposes and the management of the relevant National
 Meter Identifier (NMI); and
- meter communications includes maintaining and installing communication devices required to operate the mesh radio network and management of the day to day operation of the meter communications systems including meter data delivery, testing, fault detection, investigation and resolution.

The charges that fall under metering include:

- metering charges;
- manual meter reading charge; and
- metering exit fees.

Meter charges

Metering charges are applied to all meters. This charge covers the cost of maintaining, operating and replacing the meter once it has reached the end of its economic life. The charge varies depending on the meter installed.

Manual meter reading charge

This charge applies to customers with a basic manually read meter who have refused to have an AMI meter installed on their premises.

Meter exit fee

The meter exit fee is charged to customers who opt to remove or replace a Powercor installed meter with a competitive sourced meter.

B.4 Alternative control service rates for 2016

Table B.2	Metering charges	(nominal,	GST exclusiv	ve)
-----------	------------------	-----------	--------------	-----

Section reference	Metering charges	\$/NMI/p.a.
В.З	Single phase meter	94.91
В.3	Three phase direct connected meter	125.19
В.З	Three phase CT connected meter	166.18

Source: Powercor

Table B.3 Manual meter reading charge (nominal, GST exclusive)

Section reference	Metering charges	\$/read
B.1.1	Manual meter reading	44.67

Source: Powercor

Table B.4 Metering exit fees (nominal, GST exclusive)

Section reference	Metering exit fees	\$
В.З	AMI 1P	n/a
В.З	AMI 3P	n/a
В.З	AMI 3P CT	n/a
В.З	Basic or MRIM all	n/a

Source: Powercor

Table B.5 Ancillary Network Services (nominal, GST exclusive)

Section reference	Alternative control service	Business hours \$	After hours \$
B.1.1	Meter investigation	385.61	441.76
B.1.1	Meter accuracy test - single phase	425.74	488.89
B.1.1	Meter accuracy test - single phase additional meter	178.66	N/A
B.1.1	Meter accuracy test - multi phase	512.94	591.30
B.1.1	Meter accuracy test - multi phase additional meter	325.78	N/A
B.1.1	Meter accuracy test - CT	600.68	694.34
B.1.1	Reconnections (incl. customer transfer)	50.87	224.71

Section reference	Alternative control service	Business hours \$	After hours \$
B.1.1	Reconnections (same day)	82.91	N/A
B.1.1	Disconnection	54.08	N/A
B.1.1	Disconnection for non payment	54.08	N/A
B.1.1	Special reading	44.67	N/A
B.1.1	Access to meter data	45.38	N/A
B.1.1	Service truck visit	607.61	730.22
B.1.1	Wasted truck visit	334.22	386.17
B.1.1	Remote meter reconfiguration	52.95	N/A
B.1.1	Remote re-energisation	9.99	N/A
B.1.1	Remote de-energisation	9.99	N/A
New Connect	ion Responsible For Metering	<u> </u>	
B.1.1	Single phase	486.74	545.52
B.1.1	Multi phase DC	602.81	661.58
B.1.1	Multi phase CT	2,360.27	2,927.31
New Connect	ion Not Responsible For Metering	<u> </u>	
B.1.1	Single phase	455.26	508.55
B.1.1	Multi phase DC	571.32	624.61
B.1.1	Multi phase CT	2,018.65	2,290.12

Source: Powercor

Table B.6 Public lighting services fee based (nominal, GST exclusive)

Section reference	Public lighting charges	Annual charge \$
B.2	Fluorescent T5 (2 X 14W)	39.59
B.2	Replacement luminaire - WDV recovery	72.03
B.2	Replacement luminaire - avoided costs	-26.67
B.2	Fluorescent 20 watt	101.62
B.2	Fluorescent 40 watt	101.62
B.2	Mercury vapour 50 watt	66.63
B.2	Mercury vapour 80 watt	47.93

Section reference	Public lighting charges	Annual charge \$
B.2	Mercury vapour 125 watt	64.71
B.2	Mercury vapour 250 watt	69.72
B.2	Mercury vapour 400 watt	80.73
B.2	Mercury vapour 700 watt	122.01
B.2	Sodium 90 watt	122.26
B.2	Sodium 150 watt	90.56
B.2	Sodium 180 watt	122.26
B.2	Sodium 250 watt	91.74
B.2	Sodium 400 watt	122.01
B.2	Incandescent 100 watt	133.26
B.2	Incandescent 150 watt	133.26
B.2	Metal halide 250 watt	122.01
B.2	Metal halide 400 watt	122.01
B.2	Metal halide 70 watt	101.62
B.2	Metal halide 150 watt	120.45
B.2	T5 2X14W	39.59
B.2	T5 2X24W	38.94
B.2	Compact Fluoro 32W	38.05
B.2	Compact Fluoro 42W	38.05
B.2	Category P LED 18 Watt	26.31
B.2	Category P LED 47 Watt	26.31

Table B.7 Quoted services hourly labour rates (nominal, GST exclusive)

Section reference	Alternative control charges	Business hours \$/hr	After hours \$/hr
B.1.2	Skilled electrical worker ¹³	122.18	143.49
B.1.2	Support staff ¹⁴	69.10	N/A

¹³ Quoted service labour categories include labour costs directly incurred in the provision of the service. An additional 31.36% will be applied to the direct labour rates for labour on-costs, fleet on-cost and overheads.

¹⁴ Quoted service labour categories include labour costs directly incurred in the provision of the service. An additional 31.36% will be applied to the direct labour rates for labour on-costs, fleet on-cost and overheads.

This page is intentionally left blank.





This page is intentionally left blank.

C Glossary


Table C.1 Glossary

Term	Definition
ABS	Australian Bureau of Statistics
Active Market Interval Read Meter	A meter that records energy use over short intervals and communicates the data to the energy supplier and is operating in the national energy market as an interval meter
AEMC	Australian Energy Market Commission
AER	Australian Energy Regulator
AMI	Advanced Metering Infrastructure
Amps	Amperes
ARR	Annual revenue requirement
Augmentation	Investment in new network assets to meet increased demand
Capacity	The amount of energy that a part of the network is able to carry
CES	Certificate of Electrical Safety
Controlled Load	The DNSP controls the hours in which the supply is made available
СРІ	Consumer price index
Demand	Energy consumption at a point in time
Demand Management	Attempt to modify demand behaviour so as to constrain demand at critical times
Distribution Network	The assets and service which links energy customers to the transmission network
Distributor	Distribution Network Service Provider (DNSP)
DMIS	Demand management incentive scheme
DNP	Disconnection for non-payment
DPPC	Designated pricing proposal charges
DUoS	Distribution use of system
Eastern Standard Time (EST)	EST is 10 hours ahead of Coordinated Universal Time (UTC)
FiT	Feed in Tariff
Flexible Pricing	Flexible pricing means different rates for electricity at different times of the day as defined by the Victorian Governments policy on ToU pricing

Term	Definition
GP&L	General Power & Light
Guideline 14	Electricity Industry Guideline 14, Provision of Services by Electricity Distributors, 13 April 2004
High voltage (HV)	Equipment or supplies at voltages of 22 or 11kV
Inclining Block	A network tariff energy rate in which the rate increase above specific consumption thresholds
JUoS	Jurisdictional scheme use of system
kVA, MVA	Kilovolt amperes and Megavolt amperes, units of instantaneous total electrical power demand. Usually the peak demand is referenced. See also PF for the relationship between power demand quantities
kVAr, MVAr	Kilovolt amperes (reactive) and Megavolt amperes (reactive) units of instantaneous reactive electrical power demand. Usually the peak demand is referenced. See also PF for the relationship between power demand quantities
kW, MW	Kilowatt and Megawatt, units of instantaneous real electrical power demand. Usually the peak demand is referenced. See also PF for the relationship between power demand quantities
kWh, MWh	Kilowatt hour and Megawatt hour, units of electrical energy consumption
Local Time	Daylight savings time in accordance with the Victorian Government's requirements
Low voltage (LV)	Equipment or supply at a voltage of 220 V single phase or 415 V, three phase
LRMC	Long Run Marginal Costs
Marginal Cost	The cost of providing a small increment of service. The Long Run Marginal Cost (LRMC) includes future investment; Short Run Marginal Cost (SRMC) considers only the costs involved without extra investment
NMI	National Meter Identifier
Non Summer	Calendar months March to November, based on Eastern Standard Time (EST)
NUoS	Network use of system. The utilisation of the total electricity network in the provision of electricity to consumers (NUoS = DUoS + TUoS + JUoS)
OM&R	Operation, maintenance and replacement
PFiT	Premium Feed-in tariff

Term	Definition
Power factor (PF)	A measure of the ratio of real power to total power of a load. The relationship between real, reactive and total power is as follows: PF = Real Power (kW) / Total Power (kVA) Total Power (kVA) = (kW2 + kVAr 2)0.5
Preliminary determination	The Australian Energy Regulator's preliminary distribution determination 2016 to 2020, October 2015
Price signal	Prices set to convey a desired behaviour because of the costs associated with supplying the service
Price structure	The components that make up a Price available to customers
Pricing proposal	Powercor's 2016 Pricing Proposal, submitted in accordance with the Rules (this document)
PTRM	Post tax revenue model
REC	Registered Electrical Contractor
Retailer	A financially responsible market participant supplying electricity to customers
Revenue cap	A form of regulatory control which limits the total revenue in a given period.
Rules	Australian Energy Market Commission, National Electricity Rules (NER), Version 65, 1 October 2014
STPIS	Service target performance incentive scheme
Sub-transmission (ST)	Equipment or supplies at voltage levels of 66kV
Summer	Calendar months December, January and February, based on Eastern Standard Time (EST) For flexible pricing Summer is defined to be calendar months December, January and February based on Day Light Saving Time
Tariff	A grouping of customers who are subject to the same network price components and conditions of supply
Tariff class	A class of customers for one or more direct control services who are subject to a particular tariff or particular tariffs
TAR	Total annual revenue
TFiT	Transitional Feed-in tariff
ToU	Time of Use, a system of pricing where energy or demand charges are higher in periods of peak utilisation of the network
Transmission Network	The assets and service that enable generators to transmit their electrical energy to population centres

Term	Definition	
TSS	Tariff structure statement	
TUoS	Transmission Use of System	
Unmetered supply	A connection to the distribution system which is not equipped with a meter and has estimated consumption. Connections to public lights, phone boxes, traffic lights and the like are not normally metered	
WACC	Weighted average cost of capital	
WAPC	Weighted Average Price Cap, a form of regulatory price control, where the allowable price change is based on the weighted historic consumption of each price	
WDV	Written down value	



This page is intentionally left blank.

D Attachments

Table D.1 Attachments

Reference	Торіс	Model	Confidential
Attachment A	Standalone, Avoidable and Long Run Marginal Cost	Attachment A 2016 Standalone Avoidable LRMC PAL.xlsx	No
Attachment B	Revenue Cap Compliance Model	Attachment B AER Tariff Approval Model 2016 PAL.xlsm	No
Attachment C	Alternative Control Services	Attachment C ACS Charges 2016 PAL.xls	No
Attachment D	Public lighting	Attachment D Public lighting model 2016 PAL.xlsm	No